

# Application Data Sheet

### GC Gas Chromatogran

### No. 10

## High-Sensitivity Analysis of Impurities in Gas (1)

Gases used in a variety of fields, such as industrial, medical, and food, typically have to meet the established quality standards, which vary according to the application. This requires performing gas purity tests. The Shimadzu Tracera high-sensitivity gas chromatograph is equipped with a barrier discharge ionization detector (BID) that permits the simultaneous high-sensitivity analysis of inorganic gases and lower hydrocarbons.

This data sheet introduces the impurity analysis of ethylene and carbon dioxide food additives using Tracera.

### **Analysis Examples**

1. Analysis of Impurities in Ethylene

Ethylene is an important chemical used as feedstock in a variety of applications and its purity is essential. Fig. 1 shows an ethylene chromatograph. H<sub>2</sub> (30 ppm), CO (2 ppm), CO<sub>2</sub> (15 ppm), and CH<sub>4</sub> (30 ppm) were detected as trace impurities.

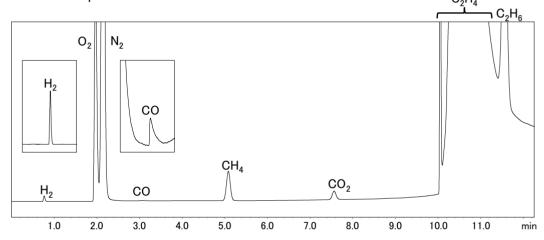


Fig. 1: Chromatograph of Impurities in Ethylene Note: With baseline correction

2. Impurity Analysis of Carbon Dioxide Food Additive

Quality standards have been established for carbon dioxide gas used as food additives to ensure that it contains no components harmful to human health.

Fig. 2 shows the chromatogram of a carbon dioxide food additive. Trace impurities of  $CH_4$  (2.2 ppm) and  $C_2H_4$  (1.5 ppm) were detected.

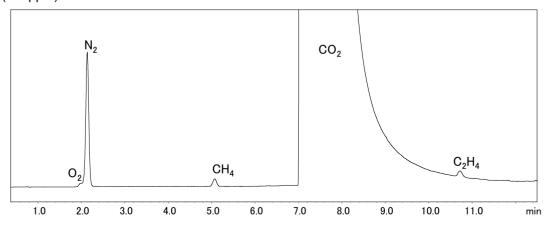



Fig. 2: Chromatograph of Impurities in Carbon Dioxide Food Additive

### Instruments Used

Gas Chromatograph Tracera (GC-2010 Plus A + BID-2010 Plus)

Gas Sampler MGS-2010 Software **GCsolution** 







Valve Assembly

Manual Flow Controller for Purging

Fig. 3: Shimadzu Tracera High-Sensitivity Gas Chromatograph

Fig. 4: MGS-2010 Gas Sampler

The MGS-2010 is a manual gas sampler for the GC-2010 Plus. It is equipped with a purge mechanism to reduce leakage of ambient air into the device. Using the helium-purged MGS-2010 to inject the sample gas when analyzing atmospheric components such as  $O_2$  and  $N_2$  with Tracera can reduce contamination from atmospheric air.

### Analytical Conditions

Column Micropacked ST

35 °C (2.5 min) – 20 °C /min - 250 °C (0 min) - 15 °C /min - 270 °C (5.42 min) Total: 20 min Column temp.

Carrier gas He

Carrier gas control Pressure

Pressure program 250 kPa (2.5 min) – 15 kPa/min – 400 kPa (7.5 min) (He)

Injection mode Split (1:5) 150 °C Injection port temp. 280 °C Detector temp.

He: 70 mL/min Discharge gas

Injection volume 1 mL

