# TheReporter

Reprinted from Volume 14, No. 4, 1995

T295024

© 1999 Sigma-Aldrich Co.

For more information, or current prices, contact your nearest Supelco subsidiary listed below. To obtain further contact information, visit our website (www.sigma-aldrich.com), see the Supelco catalog, or contact Supelco, Bellefonte, PA 16823-0048 USA.

ARGENTINA Ž Sigma-Aldrich de Argentina, S.A. • Av. Puevrredon 2446/50 • Piso 5-B • Buenos Aires 1119

AUSTRALIA • Sigma-Aldrich Pty. Ltd. • Unit #2, 14 Anella Avenue • Castle Hill NSW 2154 AUSTRIA • Sigma-Aldrich Handels GmbH • Hebbelplatz 7 • A-1110 Wien

BELGIUM • Sigma-Aldrich N.V.S.A. • K. Cardiplein 8 • B-2880 Bornem

BRAZIL • Sigma-Aldrich Quimica Brasil Ltda. • Rua Sabara, 566-Conj. 53 • 01239-010 São Paulo, SP

CANADA • Sigma-Aldrich Canada, Ltd. • 2149 Winston Park Dr., Oakville, ON 16H 6J8

CZECH REPUBLIC • Sigma-Aldrich S.r.o. • Pobrezni 46 • 186 21 Praha 8

DENMARK • Sigma-Aldrich Denmark A/S • Vejlegaardsvej 65B • DK-2665 Vallensbaek Strand

FINLAND • Sigma-Aldrich Finland/YA-Kemia Oy • Teerisuonkuja 4 • FIN-00700 Helsinki

FINLAND • Sigma-Aldrich Princip Company Comp

FRANCE • Sigma-Aldrich Chimie • Chromatographie Supelco • L'Isle d'Abeau Chesnes - B.P. 701 • 38297 Saint-Quentin Fallavier Cedex GERMANY • Sigma-Aldrich Chemie GmbH • Geschäftsbereich Supelco • Grünwalder Weg 30 • D-82041 Deisenhofen

GRECCE - Sigma-Aldrich (o.m.) Ltd. • 72 Argonation Str. • 16346 Ilioupoli, Athens
HUNGARY • Sigma-Aldrich Kft. • Nagy Diófa u. 7., IV fl. • H-1067 Budapest
HUNGARY • Sigma-Aldrich Kft. • Nagy Diófa u. 7., IV fl. • H-1067 Budapest
HDIDIA • Sigma-Aldrich Co. • Survey No. 31/1, Sitharamapalaya • Mahadevapura P.O. • Bangalore 560 048
IRELAND • Sigma-Aldrich Ireland Ltd. • Airton Road • Tallaght • Dublin 24

ISRAEL • Sigma Israel Chemicals Ltd. • Park Rabin • Rohovot 76100
ITALY • Sigma-Aldrich s.r.l. • Via Gallarate, 154 • 20151 Milano

JAPAN • Sigma-Aldrich Japan K.K. • Division Supelco • JL. Nihonbashi Building • 1-10-15 Nihonbashi Horidome-cho, Chuo-ku • Tokyo 103 KOREA • Sigma-Aldrich Korea • Samhan Camus Annex, 10<sup>th</sup> Floor • 17-26 Yoido-dong, Yungdeungpo-ku • Seoul MALAYSIB • Sigma-Aldrich (M) Sd. Bhd • 9-2, Jalan 2/128, Taman Gembira • Off Jalan Kuchai Lama • 58200 Kuala Lumpur • Selangor MEXICO • Sigma-Aldrich Química S.A. de C.V. • Calle 6 North No. 107 • Parque Industrial Toluca 2000 • 50200 Toluca

NETHERLANDS • Sigma-Aldrich Chemie BV • Postbus 27 • 3330 AA Zwijndrecht NORWAY • Sigma-Aldrich Norway • Sandakerveien 102 • N-0483 Oslo

POLAND - Sigma-Aldrich Sp. z o.o. • Szelagowska 30 • 61-626 Poznañ

PORTUGAL • Sigma-Aldrich Quimica, S.A. • P.O. Box 131 • Sintra 2710

RUSSIA • Sigma-Aldrich Russia • TOO Techmedbiochem • Makarenko Str. 2/21 • Building 1, Flat 22 • Moscow 103062

SINGAPORE • Sigma-Aldrich Pte. Ltd. • 102E Pasir Panjang Road • #08-01 Citilink Warehouse • Singapore 118529

SOUTH AFRICA • Sigma-Aldrich (pty) Ltd. • CNR Kelly & Ackerman Streets • Souther Life Industrial Park Unit • Unit 16/17 • Jet Park 1459

SPAIN • Sigma-Aldrich Quimica, S.A. • Apt. Correos 161 • 28100 Alcobendas, Madrid

SWEDEN • Sigma-Aldrich Sweden AB • Solkraftsvägen 14C • 135 70 Stockholm

SWITZERLAND • Supelco Switzerland • Industriestrasse 25 • P.O. Box 260 • CH-9471 Buchs

UNITED KINGDOM • Sigma-Aldrich Company Ltd. • Supelco UK • Fancy Road, Poole • Dorset BH12 4QH

UNITED STATES • Supelco • Supelco Park • Bellefonte, PA 16823-0048 • Phone 800-247-6628 or 814-359-3441 • Fax 800-447-3044 or 814-359-3044 • email:supelco@sial.com

This article is archived from a past issue of The Supelco Reporter. Information in the article was appropriate at the time of publication, but product specifications, catalog numbers, and availability may have changed over time.

If you have questions about applying methodology described in this article to a current application, please contact our technical service chemists.



ISO 9001 REGISTERED

# Fast Screening for Chlorinated Pesticides, Using Solid Phase MicroExtraction (SPME) and Capillary GC

R. Shirey

Fast analysis of environmental samples increases throughput in the lab and is highly desirable for "quick turnaround" screening methods used in the field or prior to GC/MS analysis. Solid phase microextraction is a fast, solventless alternative to conventional sample extraction techniques. In SPME, analytes establish an equilibrium between the sample matrix and a stationary phase coated on a fused silica fiber, then are thermally desorbed from the fiber to the column. Because no solvent is injected, and the analytes are rapidly desorbed onto the column, short, narrow bore columns can be used. This greatly reduces analysis time and improves minimum detection limits, while maintaining resolution. SPME can be effective in screening samples for chlorinated pesticides, or as an alternative extraction method in a formal analysis.

In analyses of chlorinated pesticides in wastewater or other environmental samples, the pesticides usually are extracted by liquid-liquid extraction or with solid phase extraction (SPE) cartridges or disks. These methods are time consuming (4-18 hours by liquid-liquid extraction, 1-2 hours by SPE) and labor intensive (20-45 minutes of handling time per sample), and liquid-liquid extractions require large volumes of sample and solvents. In addition, because pesticides generally are present at ppt levels, mixed with other contaminants at higher concentrations, interfering compounds can produce extraneous peaks. Liquid-liquid extraction and SPE can carry contaminants into the final sample, producing a high background. SPE cartridges and, particularly, disks are prone to clogging with samples that contain large amounts of sediment.

In contrast, a new approach to concentrating many analytes, solid phase microextraction (SPME), is faster (15 minutes) and much less labor intensive (about 3 minutes of handling time per sample), and requires only small amounts of sample and no organic solvents. SPME also provides a low background. Less interference makes analyte identification and quantification more reliable.

SPME is a solventless extraction procedure<sup>s</sup> that does not require complex instrumentation. The technique simply involves immersing a phase-coated fused silica fiber into the liquid sample or the headspace above the sample. Pesticides or other compounds of interest adsorb to the phase, then are thermally desorbed in the injection port of the GC and transferred to the capillary column. The time required to reach adsorption equilibrium depends on the distribution constants of the analytes and the thickness of the phase. (Consistent timing is more important than full equilibrium.) Selectivity can be altered by changing the phase type or the coating thickness. Addition of salt, pH adjustment, and/or immersion of the fiber in the sample, rather than the headspace, improve recovery of difficult-to-extract compounds. Table 1, the relative

Table 1. Precise Relative Responses for Chlorinated Pesticides at 50ppt

Compound	Relati Mean	ve Response (r Std. Dev.	n = 10) % RSD
α-BHC	0.72	0.07	9.2
β-ВНС	0.06	0.01	19.1
·γ-BHC	0.53	0.06	10.5
δ-BHC	0.28	0.03	11.9
Heptachlor	1.01	0.10	10.2
Aldrin	1.25	0.06	4.8
Heptachlor epoxide	0.92	0.12	13.2
γ-Chlordane ˙	0.97	0.12	9.9
Ėndosulfan I	0.87	0.10	11.1
α-Chlordane	0.92	0.11	10.1
4,4'-DDE	0.92	0.07	8.1
Dieldrin	0.83	0.08	9.5
Endrin	0.68	0.06	9.1
Endosulfan II	0.72	0.09	13.0
4,4'-DDD	0.69	0.06	8.9
Endrin aldehyde	0.13	0.04	28.6
Endosulfan sulfate	0.54	0.06	11.9
4,4'-DDT	0.51	0.08	15.2
Endrin ketone	0.57	0.06	10.7
Methoxychlor	0.26	0.04	16.2

SPME: 100µm PDMS phase fiber immersed in 4mL water (15 min)

Cat. No.: 57300-U

Column: SPB-5, 15m x 0.20mm ID, 0.20µm film

Cat. No.: 24165-Ú

Oven Temp.: 120°C (1 min) to 180°C at 30°C/min, then to 290°C at 10°C/min

Carrier: helium, 37cm/sec (set at 120°C)

Det.: ECD, 300°C

Inj.: 260°C (splitless - closed 3 min)

responses for a series of ten extractions of chlorinated pesticides, shows that SPME is consistent in routine use.

Chlorinated pesticides can be analyzed on a 15m x 0.20mm ID x  $0.20 \mu m$  phase film SPB<sup>TM</sup>-5 or SPB-608 column – either will resolve all of the pesticides listed in Table 1. Columns typically used for this analysis are 30 meters long x 0.25mm ID, to accommodate solvent injection. Because SPME does not introduce solvent onto the column, the shorter, narrower column and a higher initial temperature can be used. The short column/high temperature combination reduces analysis time by 10-15 minutes per sample. Figure A shows a dual column analysis of these pesticides following extraction from water by SPME. All analytes were identified and quantified in less than 15 minutes. The 15m x 0.20mm ID columns were easy to install as a pair and it was not difficult to match flow rates. Figure A also shows pesticides from hazardous waste on the SPB-608 column. The combination of extraction by SPME and analysis on short capillary columns can greatly increase the number of samples screened in a day. SPME can be used for

### **Chlorinated Pesticides By SPME/Capillary** GC

SPMF: 100µm PDMS phase fiber immersed in 4mL water (15 min)

Cat. No.: 57300-U

Columns:  $15m \times 0.20mm$  ID,  $0.20\mu m$  film

SPB-5 — 24165-U; SPB-608 — available on request Cat. Nos.:

α-BHC

β-BHC γ-BHC

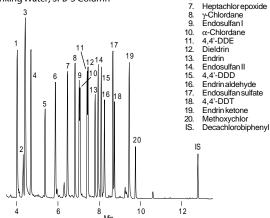
δ-BHC

Heptachlor Aldrin

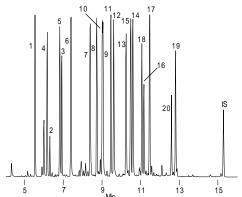
120°C (1 min) to 180°C at 30°C/min, then to 290°C at 10°C/min Oven Temp.:

Carrier: helium, 37cm/sec (set at 120°C) ECD, 300°C Det.: 260°C (splitless - closed 3 min) Inj.: 4. 5. 6. 7.

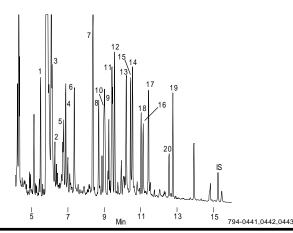
200ppt in Drinking Water, SPB-5 Column



200ppt in Drinking Water, SPB-608 Column



500ppt in Hazardous Waste, SPB-608 Column



screening samples on site or prior to GC/MS analysis. Samples found to be highly concentrated can be diluted prior to the GC/MS analysis. SPME is equally compatible with the conditions required by a GC/MS system, however, and thus can be part of the formal analysis for pesticides.

The results summarized here show that SPME is fast, easy, and compatible with short, narrow bore capillary columns that provide fast analyses. Chlorinated pesticides can be extracted with good accuracy, even from wastewater or hazardous waste samples that contain high concentrations of contaminants. Because the apparatus is portable and easy to use, SPME can be employed in the field for quick turnaround methods, or for screening a sample prior to GC/MS analysis. Precision and accuracy also make SPME effective in quantitative analyses. If your environmental analyses involve these or other analytes, SPME can be the ideal answer to your sample preparation needs.

# **Ordering Information:**

Description	Cat. No.

## **SPME Holder**

Initially you must order both holder and fiber assembly. Holder is reusable indefinitely.

For manual sampling 57330-U For Varian 8100/8200 AutoSampler 57331 Requires Varian SPME upgrade kit

# SPME Fiber Assembly (pk. of 3)

100µm polydimethylsiloxane coating For manual sampling 57300-U For Varian 8200 AutoSampler 57301

#### Capillary GC Columns

15m x 0.20mm ID, 0.20µm film 24165-U SPB-5 SPB-608 available on request

<sup>≜</sup>Technology licensed exclusively to Supelco. US patent #5,691,206; European patent #0523092.

For information describing solid phase microextraction of many types of samples, request publication 498316

SPB is a trademark of Sigma-Aldrich Co.

