

# GC columns and accessories

Technical resources document




# Contents

GC column selection	03
GC column phase information	04
GC column selection by manufacturer	06
GC column selection by application	11
GC column selection by U.S. pharmacopeia specifications	12
GC column selection by ASTM method	13
GC column selection by U.S. EPA method	15
GC column selection by NIOSH method	19
GC technical information	22
GC reagents	31
Troubleshooting reagents	37

# GC column selection

When selecting a GC column for your analysis, it can often be difficult to choose the most appropriate column because of the wide range of options. However, the choice can be simplified by considering a number of questions about the planned separation. This section provides useful information to help you determine the most suitable column for your analysis.



#### Column selection for existing or regulated methods

This section provides a number of tools to aid in selecting the most appropriate Thermo Scientific GC column. The Thermo Scientific GC column phase table lists details for the wide array of phases offered in the Thermo Scientific™ TraceGOLD<sup>™</sup>, Thermo Scientific<sup>™</sup>TRACE<sup>™</sup> and Thermo Scientific<sup>™</sup> TracePLOT GC<sup>™</sup> column ranges. The GC column selection by manufacturer table provides a quick cross reference for Thermo Scientific columns to other GC column manufacturers. If you are following an ASTM, NIOSH or US EPA method, please refer to the column selection by method tables for the best Thermo Scientific product.

#### Method development considerations

When first developing a method, you should consider these column characteristics to determine the best column for the separation:

- A. Column phase
- B. Internal diameter
- C. Film thickness
- D. Column length

#### A. Column phase

In GC, the separation of two analytes occurs due to differences in their interaction with the stationary phase, therefore a phase must be chosen that matches the properties of the sample. For example, if the components have different boiling points (greater than 2°C), a non-polar column such as the TG-1MS is recommended. If the products differ primarily in their polarities, then a polar column such as the TG-WaxMS will be ideal. If you know the particular class of your sample, please refer to the column selection by application for a recommended phase (see page 11). Always select the least polar column which will perform the separation.

#### **B.** Internal diameter

The selection of the internal diameter is often determined by the instrument or detection method. Most modern GC equipment will accommodate most column sizes. With a larger internal diameter, column sample capacity increases, but resolution and sensitivity decrease. Conversely, a smaller ID column can improve resolution and sensitivity, but with the drawback of reduced sample capacity and a greater need for sample preparation. It is a good idea to find a similar application which gives separation of the desired components and use this as a guide.

#### C. Film thickness

Increasing the film thickness increases the sample capacity of the column and slows the elution of the peaks which can help when analyzing volatile compounds. A thicker film also reduces the potential of overloading the column, thus improving the resolution. However, a thicker film can be more sensitive to degradation. The same component will elute at a higher temperature on a thick film when compared to a thin film.

Compounds with high boiling points or those with a high molecular weight should be analyzed using a thin film to improve resolution and avoid unnecessarily long analysis times.

Another factor to consider is the phase ratio  $(\beta)$  which is calculated using both the internal diameter and film thickness in the following equation:

 $\beta = \frac{\text{Internal diameter (}\mu\text{m}\text{)}}{4 \text{ x Film thickness (}\mu\text{m}\text{)}}$ 

The phase ratio can be used in two ways:

- 1. To categorize the best dimensions for an application:
- a. For volatile samples  $\beta < 100$
- b. For general samples  $\beta \sim 250$

c. For high molecular weight samples  $\beta > 400$ 

2. To transfer an analysis from a column of one ID to another without changing the method substantially, choose a column with a similar b value as this will have similar retention properties.

#### **D.** Column length

(LL				Film	Thickr	iess (µ	um)
(mm)		0.1	0.25	0.5	1	1.8	3
neter	0.1 0.25 0.32 0.53	250	100	50	25	14	8
Diar	0.25	625	250	125	63	35	21
ernal	0.32	800	320	160	80	44	27
Inte	0.53	1325	530	265	133	74	44

Phase ratio ( $\beta$ ) of common column dimensions

A longer column length will provide greater efficiency and resolution, but this is not a linear relationship. Resolution is proportional to the square root of column length, so doubling the column length will increase resolution by approximately 40%. However, increasing the column length will also increase the retention time. Double column length, twice the analysis time. Generally, it is recommended to use the shortest column which will perform the desired separation.

#### **Additional considerations**

Several generalizations regarding GC columns exist that you might rely on when in doubt. First, 95% of all GC columns used are either TG-1MS, TG-5MS or TG-WaxMS type columns. A good starting column is a 30m x 0.25mm ID, 5% Phenyl column with a 0.25µm film thickness, such as the TG-5MS. (Part number 26098-1420).

This is a non-polar column, which separates predominately on boiling point, but has some polar characteristics.

## GC column phase information

Range	Column	Phase	Polarity	Max operating temp °C (isothermal / programmable)
TraceGOLD	TG-1MS	100% Methylpolysiloxane	Non-polar	330°C / 350°C
	TG-XLBMS	Proprietary	Non-polar	360°C
	TG-5MS	5% Phenyl Methylpolysiloxane	Non-polar	330°C / 350°C
	TG-SQC	Proprietary	Non-polar	330°C / 350°C
	TG-5MS AMINE	Base Optimised 5% Phenyl Methylpolysiloxane	Non-polar	300°C / 315°C
	TG-5SilMS	Similar to 5% Phenyl Methylpolysiloxane	Non-polar	330°C / 350°C
	TG-5HT	5% Phenyl Methylpolysiloxane	Non-polar	380°C / 400°C
	TG-35MS	35% Phenyl Methylpolysiloxane	Mid-polarity	340°C / 360°C
	TG-35MS AMINE	Base Optimised 35% Phenyl Methylpolysiloxane	Mid-polarity	220°C
	TG-1301MS	6% Cyanopropylphenyl Methylpolysiloxane	Mid-polarity	260°C / 280°C
	TG-624	6% Cyanopropylphenyl Methylpolysiloxane	Mid-polarity	240°C
	TG-624SilMS	Similar to 6% Cyanopropylphenyl Methylpolysiloxane	Mid-polarity	320°C
	TG-VRX	Proprietary		260°C
	TG-VMS	Proprietary		260°C
	TG-1701MS	14% Cyanopropylphenyl Methylpolysiloxane	Mid-polarity	260°C / 280°C
	TG-17MS	50% Phenyl Methylpolysiloxane	Mid-polarity	300°C / 320°C
	TG-17SilMS	Similar to 50% Phenyl Methylpolysiloxane	Mid-polarity	340°C / 360°C
	TG-225MS	50% Cyanopropylmethyl Phenylmethylpolysiloxane	Mid-polarity	220°C / 240°C
	TG-200MS	Trifluoropropyl Methylpolysiloxane	Mid-polarity	320°C / 340°C
	TG-WaxMS	Polyethylene Glycol (PEG)	Polar	240°C / 260°C
	TG-WaxMS A	Acid Optimised Polyethylene Glycol (PEG)	Polar	240°C / 250°C
	TG-WaxMS B	Base Optimised Polyethylene Glycol (PEG)	Polar	200°C / 220°C
	TG-OCP I	Proprietary		340°C
	TG-OCP II	Proprietary		340°C
	TG-OPP I	Proprietary		330°C
	TG-OPP II	Proprietary		330°C
	TG-ALC Plus I	Proprietary		260°C
	TG-ALC Plus II	Proprietary		260°C
	TG-Dioxin	Proprietary		340°C
	TG-PAH	Proprietary		350°C / 360°C
	TG-PBDE	Proprietary		330°C / 360°C
	TG-VVOC	Proprietary		270°C / 290°C
	TG-POLAR	95% Cyanopropyl Phenylpolysiloxane	Polar	275°C
	TG-1MT	100% Methylpolysiloxane	Non-polar	430°C
	TG-5MT	5% Phenyl Methylpolysiloxane	Non-polar	430°C
	TG-WaxMT	Polyethylene Glycol (PEG)	Polar	240°C / 260°C

\* Maximum temperature may vary with different column film thickness. Refer to box label for more details.

/N: 26098-1300 /N: TS123456 Thermo

TG-5MS 15m 0.25mm x 0.25μm

Trace	GO	LD
11000	00	

• Offering a leap forward in column performance delivering low bleed and superior inertness

TRACE

• For excellent quality and reproducibility for a wide range of applications

Range	Column	Phase	Polarity	Max operating temp °C (isothermal / programmable)
RACE	TR-1MS	100% Dimethyl Polysiloxane	Non-polar	340°C / 360°C
	TR-5	5% Phenyl Methylpolysiloxane	Non-polar	$320^{\circ}C / 340^{\circ}C$ for films $\leq 1.5 \mu m$ $280^{\circ}C / 300^{\circ}C$ for films $> 1.5 \mu m$
	TR-5MS	5% Phenyl Polysilphenylene-siloxane	Non-polar	360°C / 370°C for films ≤ 1.5µm 350°C / 360°C for films > 1.5µm
	TR-5HT	5% Phenyl Polycarborane Siloxane	Non-polar	380°C / 400°C
	TR-35MS	35% Phenyl Polysilphenylene-siloxane	Mid-polarity	330°C / 360°C
	TR-1701	14% Cyanopropylphenyl Polysiloxane	Mid-polarity	280°C / 300°C
	TR-50MS	50% Phenyl Polysilphenylene-siloxane	Mid-polarity	360°C / 370°C
	TR-225	50% Cyanopropylphenyl Polysiloxane	Mid-polarity	230°C / 250°C
	TR-Wax	Polyethylene Glycol (PEG)	Polar	$260^{\circ}$ C / $280^{\circ}$ C for films $\leq 1.0\mu$ m $240^{\circ}$ C / $260^{\circ}$ C for films $> 1.0\mu$ m
	TR-WaxMS	Polyethylene Glycol (PEG)	Polar	260°C / 280°C
	TR-FFAP	TPA Modified Polyethylene Glycol (PEG)	Polar	240°C / 250°C
	TR-SimDist	100% Dimethyl Polysiloxane	Non-polar	400°C for films ≤ $1.0\mu$ m 370°C for 2.65µm films
	TR-V1	6% Cyanopropylphenyl Polysiloxane	Mid-polarity	280°C / 300°C
	TR-FAME	70% Cyanopropyl Polysilphenylene-siloxane	Polar	250°C / 260°C
	TR-524	Cyanopropylphenyl Dimethyl Polysiloxane	Mid-polarity	240°C / 260°C
	TR-525	Proprietary	Mid-polarity	340°C / 360°C
	TR-527	5% Phenyl Polysilphenylene-siloxane	Non-polar	330°C / 350°C
	TR-8095	8% Phenyl Polycarborane-siloxane	Mid-polarity	360°C / 370°C
	TR-8270	5% Phenyl Polysilphenylene-siloxane	Non-polar	330°C / 350°C
	TR-PCB 8MS	8% Phenyl Polysilphenylene-siloxane	Mid-polarity	330°C / 350°C
	TR-Dioxin 5MS	5% Phenyl Polysilphenylene-siloxane	Non-polar	330°C / 350°C
	TR-Biodiesel (M)	100% Dimethyl Polysiloxane	Non-polar	300°C / 320°C
	TR-Biodiesel (F)	Polyethylene Glycol (PEG)	Polar	280°C / 300°C
	TR-Biodiesel (G)	5% Phenyl Polysilphenylene-siloxane	Non-polar	380°C / 400°C
	TR-DoA5	5% Phenyl Methylpolysiloxane	Non-polar	330°C / 350°C
	TR-DoA35	35% Phenyl Polysilphenylene-siloxane	Mid-polarity	330°C / 350°C
	TR-Pesticide	5% Phenyl Methylpolysiloxane	Non-polar	330°C / 350°C
	TR-Pesticide II	Proprietary	Non-polar	330°C / 350°C
	TR-Pesticide III	35% Phenyl Methylpolysiloxane	Mid-polarity	300°C / 320°C
	TR-Pesticide IV	35% Phenyl Methylpolysiloxane	Mid-polarity	300°C / 320°C
TracePLOT	TG-Bond Alumina (Na <sub>2</sub> SO <sub>4</sub> )	Na <sub>2</sub> SO <sub>4</sub> Deactivated Aluminium Oxide	Non-polar	200°C
	TG-Bond Alumina (KCI)	KCI Deactivated Aluminium Oxide	Non-polar	200°C
	TG-Bond Msieve 5A	Molecular Sieve (5A)	Non-polar	300°C
	TG-Bond Q	100% Divinylbenzene	Non-polar	280°C / 300°C
	TG-Bond Q+	Porous Divinylbenzene Polymer	Mid-polarity	250°C
	TG-Bond S	Divinylbenzene 4-Vinylpyridine	Mid-polarity	250°C
	TG-Bond U	Divinylbenzene Ethylene Glycol / Dimethylacrylate	Polar	190°C

\* Maximum temperature may vary with different column film thickness. Refer to box label for more details.

Learn more at thermofisher.com/tracegold

# GC column selection by manufacturer

Column	Phase	Manufacturer	Recommended Thermo Scientific alternatives
Capillary	007-1(MS)	Quadrex	TG-1MS
	007-17(MPS-50)	Quadrex	TG-17MS
	007-1701	Quadrex	TG-1701MS
	007-2(MP-5)	Quadrex	TG-5MS
	007-2(MPS-5)	Quadrex	TG-5SilMS
	007-23	Quadrex	TR-FAME
	007-5MS	Quadrex	TG-5MS
	007-624	Quadrex	TG-624
	007-CW	Quadrex	TG-WaxMS
	AT-5	Alltech	TR-5
	AT50	Alltech	TG-17MS
	AT-5MS	Alltech	TG-5MS
	AT-624	Alltech	TG-624
	AT-Silar	Alltech	TR-FAME
	AT-Wax	Alltech	TR-WaxMS
	BP10	SGE	TG-1701MS
	BP20	SGE	TG-WaxMS
			TG-WaxMS A
	BP21	SGE	TR-FFAP
	BP225	SGE	TG-225MS
	BP5	SGE	TG-5MS
			TG-624
	BP624	SGE	TG-624SilMS
		005	TG-1MS
	BPX1	SGE	TR-SimDist
	BPX5	SGE	TG-5MS
	BPX50	SGE	TG-17MS
	BI A30		TG-17SiIMS
	BPX608	SGE	TG-35MS
	BPX70	SGE	TR-FAME
	BPX90	SGE	TG-POLAR
	BPX-Volatiles	SGE	TG-624
	CARBOWAX	Agilent	TR-WaxMS
	CP-1301	Agilent	TG-1301MS
	CP-FFAP CB	Agilent	TG-WaxMS A TR-FFAP
	CP-Select624CB	Agilent	TG-624
	CP-Sil 19CB	Agilent	TG-1701MS
	CP-Sil 5CB MS	Agilent	TG-1MS
	CP-Sil 88	Agilent	TR-FAME
	CP-Sil 8CB	Agilent	TR-5MS/TG-5MS
	CP-SimDist	Agilent	TR-SimDist
	CP-Wax 51 (Amines)	Agilent	TG-WaxMS B
			TG-WaxMS
	CP-Wax 52CB	Agilent	TG-WaxMT
	CP-Wax 58 CB (FFAP)	Agilent	TG-WaxMS A
	01 - Wax 00 0D (11 AT )	Ayiioni	TR-FFAP

#### Column Capillary

Phase	Manufacturer	Recommended Thermo Scientific alternatives
DB-1	Agilent	TG-1MS
	-	TR-1MS
DB-1301	Agilent	TG-1301MS
DB-17	Agilent	TG-17MS
DB-1701	Agilent	TG-1701MS
DB-17ht	Agilent	TG-17MS
DB-17ms	Agilent	TG-17MS
-	5	TG-17SilMS
DB-1ms	Agilent	TG-1MS TR-1MS
DB-200	Agilant	TG-200MS
DB-200 DB-225	Agilent	TG-225MS
	Agilent	
DB-225ms	Agilent	TG-225MS
DB-23	Agilent	TG-225MS
DB-2887	Agilent	TR-SimDist
DB-35	Agilent	TG-35MS
DB-35ms	Agilent	TG-35MS
DB-5	Agilent	TR-5
		TG-5MS
DB-5.625	Agilent	TG-5MS
DB-5ht	Agilent	TG-5HT
		TG-5MT TG-5MS
DB-5ms	Agilent	TG-5MS TG-5SiIMS
		TG-624
DB-624	Agilent	TG-624SilMS
		TG-ALC1
DB-ALC1	Agilent	TG-ALC Plus I
	A 11 .	TG-ALC2
DB-ALC2	Agilent	TG-ALC Plus II
	Agilant	TG-WaxMS A
DB-FFAP	Agilent	TR-FFAP
DB-HT Sim Dis	Agilent	TR-SimDist
DB-PETRO	Agilent	TG-1MS
DB-WAX	Agilent	TG-WaxMS
DD-WAA	Aglient	TG-WaxMT
DB-WAXetr	Agilent	TR-WaxMS
		TG-WaxMS
DB-XLB	Agilent	TG-XLBMS
Elite-1301	PerkinElmer	TG-1301MS
Elite-17	PerkinElmer	TG-17MS
Elite-1701	PerkinElmer	TG-1701MS
Elite-17ms	PerkinElmer	TG-17MS
Elite-200	PerkinElmer	TG-200MS
Elite-23	PerkinElmer	TR-FAME
Elite-35ms	PerkinElmer	TG-35MS
Elite-5	PerkinElmer	TR-5
Elite-5ms	Perkin Elmer	TG-5MS
Elite-5ht	PerkinElmer	TG-5HT
Elite-624	PerkinElmer	TG-624
		TG-WaxMS A
Elite-FFAP	PerkinElmer	TR-FFAP
Elite-WAX	PerkinElmer	TG-WaxMS
Elite-WAX ETR	PerkinElmer	TG-WaxMS

# GC column selection by manufacturer (continued)

Column	Phase	Manufacturer	Recommended Thermo Scientific alternatives
Capillary	HP-1	Agilent	TG-1MS
		Agliont	TR-1MS
	HP-17	Agilent	TG-17MS TG-17SiIMS
	HP-1701	Agilent	TG-1701MS
			TG-1MS
	HP-1MS	Agilent	TG-1MT
	HP20M	Agilent	TG-WaxMS
	HP-35	Agilent	TG-35MS
	HP-35MS	Agilent	TG-35MS
	HP-5	Agilent	TR-5
	HP-50+	Agilent	TG-17MS
			TG-5MS
	HP-5MS	Agilent	TG-5SilMS
	HP5-TA	Agilent	TG-5MS
	HP-88	Agilent	TR-FAME
	HP-FFAP	Agilent	TG-WaxMS A
		Aglicit	TR-FFAP
	HP-INNOWax	Agilent	TG-WaxMS
			TR-WaxMS
	HP-VOC	Agilent	TG-624 TG-624SiIMS
			TG-WaxMS
	HP-Wax	Agilent	TR-WaxMS
	HT5	SGE	TG-5HT
	HT8	SGE	TR-PCB 8MS
	MDN-1	Sigma Aldrich	TG-1MS
	MDN-35	Sigma Aldrich	TG-35MS
	MDN-5	Sigma Aldrich	TR-5 TG-5MS
	MDN-5S	Sigma Aldrich	TG-5SilMS
	Nukol	Sigma Aldrich	TG-WaxMS
	0V-17	Ohio Valley	TG-17MS
	0V-1701	Ohio Valley	TG-1701MS
	0V-5	Ohio Valley	TR-5
	0V-624	Ohio Valley	TG-624
	Petrocol 2887	Sigma Aldrich	TR-SimDist
	Petrocol DH	Sigma Aldrich	TG-1MS
	Petrocol EX2887	Sigma Aldrich	TR-SimDist
	MXT-1	Restek	TG-1MT
	MXT-5	Restek	TG-5MT
	MXT-WAX	Restek	TG-WaxMT
	Rtx-1301	Restek	TG-1301MS
	Rtx-1701	Restek	TG-1701MS
	Rtx-1MS	Restek	TG-1MS
	Rtx-200	Restek	TG-200MS
	Rtx-200MS	Restek	TG-200MS
	Rtx-225	Restek	TG-225MS
	Rtx-2330	Restek	TG-POLAR
	Rtx-2560	Restek	TR-FAME
	Rtx-2887	Restek	TR-SimDist
	Rtx-35	Restek	TG-35MS
	Rtx-35 Amine	Restek	TG-35MS AMINE

#### Column Capillary

oupiliu

Phase	Manufacturer	Recommended Thermo Scientific alternatives
Rtx-35MS	Restek	TG-35MS
Rtx-5	Restek	TG-5MS
ntx-0	Neslek	TR-5
Rtx-5 Amine	Restek	TG-5MS AMINE
Rtx-50	Restek	TG-17MS
Rtx-5SiIMS	Restek	TG-5SilMS
Rtx-624	Restek	TG-624
Rtx-CLPesticides	Restek	TG-OCP I
Rtx-CLPesticides2	Restek	TG-OCP II
Rtx-OPPesticides	Restek	TG-OPP I
Rtx-OPPesticides2	Restek	TG-OPP II
Rtx-Dioxin 2	Restek	TG-Dioxin
Rtx-VMS	Restek	TG-VMS
Rtx-Volatiles	Restek	TG-624
Rtx-VRX	Restek	TG-VRX
Rtx-Wax	Restek	TG-WaxMS
Rxi-17	Restek	TG-17MS
Rxi-17SilMS	Restek	TG-17SilMS
Rxi-1ms	Restek	TG-1MS
Rxi-5HT	Restek	TG-5HT
Rxi-5MS	Restek	TG-5MS
Rxi-5SilMS	Restek	TG-5SiIMS
Rxi-624SilMS	Restek	TG-624SilMS
Rxi-XLB	Restek	TG-XLBMS
SE-30	Agilent	TG-1MS
SE-52	Agilent	TG-5MS
SE-54	Agilent	TG-5MS
SolGel-Wax	SGE	TG-WaxMS
SP-2100	Supelco	TG-1MS
SP-2250	Supelco	TG-17MS
SP-2330	Supelco	TR-FAME
SP-2380	Supelco	TR-FAME
SPB-1	Supelco	TG-1MS
SPB-17	Supelco	TG-17MS
SPB-35	Supelco	TG-35MS
SPB-5	Supelco	TR-5 TG-5MS
SPB-50	Supelco	TG-17MS
SUPELCOWAX-10	Supelco	TG-WaxMS TR-WaxMS
Stabilwax	Restek	TG-WaxMS
Stabilwax-DA	Restek	TG-WaxNos TG-WaxNS A TR-FFAP
Stabilwax-DB	Restek	TG-WaxMS B
SUPELCOWAX-10	Supelco	TG-WaxMS
		TG-17MS
VF-17ms	Agilent	TG-17SilMS
VF-1ms	Agilent	TG-1MS TR-1MS
VF-200ms	Agilent	TG-200MS
VF-23ms	Agilent	TG-POLAR
VF-35ms	Agilent	TG-35MS
VF-5ht	Agilent	TG-5HT
VF-5ms	Agilent	TG-5MS
VF-Xms	Agilent	TG-XLBMS

# GC column selection by manufacturer (continued)

Column	Phase	Manufacturer	Recommended Thermo Scientific alternatives
Capillary	ZB-1/ZB-1plus/ZB-1MS	Phenomenex	TR-1MS/TG-1MS
	ZB-1HT		TG-1HT
	ZB-5/ZB-5plus/ZB-5MS/ ZB-5MSplus	Phenomenex	TR-5/TR-5MS/TG-5MS/TG-5MS Amine
	ZB-5MSi		TG-5SilMS
	ZB-5HT		TR-5HT/TG-5HT
	ZB-XLB/ZB-XLB-HT	Phenomenex	TG-XLBMS
	ZB-35/ZB-35HT	Phenomenex	TR-35MS
	TR-35MS/TG-35MS		TG-35MS(TG-35SiIMS)
	ZB-50	Phenomenex	TR-50MS/TG-17MS/TG-17SilMS
	ZB-624	Phenomenex	TG-624/TG-624SilMS
	ZB-1701/ZB-1701P	Phenomenex	TR-1701/TG-1701MS
	ZB-WAX/ZB-WAXplus	Phenomenex	TR-Wax/TR-WaxMS/TG-WaxMS
	ZB-FFAP	Phenomenex	TR-FFAP/TG-WaxMS A
PLOT	Alumina-PLOT	Supelco	TG-BOND Alumina (Na <sub>2</sub> SO <sub>4</sub> )
	AT-Alumina	Alltech	TG-BOND Alumina (Na <sub>2</sub> SO <sub>4</sub> )
	AT-Molsieve	Alltech	TG-BOND Msieve 5A
	AT-Q	Alltech	TG-BOND Q
	CP-AI2O3/KCI	Agilent	TG-BOND Alumina (KCI)
	CP-AI2O3/Na2SO4	Agilent	TG-BOND Alumina (Na <sub>2</sub> SO <sub>4</sub> )
	CP-Molsieve 5A	Agilent	TG-BOND Msieve 5A
	CP-PoraPLOT Q	Agilent	TG-BOND Q
	CP-PoraPLOT S	Agilent	TG-BOND S
	CP-PoraPLOT U	Agilent	TR-BOND U
	GS-Alumina	Agilent	TG-BOND Alumina (Na <sub>2</sub> SO <sub>4</sub> )
	GS-Alumina KCI	Agilent	TG-BOND Alumina (KCI)
	GS-Molsieve	Agilent	TG-BOND Msieve 5A
	GS-Q	Agilent	TG-BOND Q+
	HP PLOT M	Agilent	TG-BOND Alumina (Na <sub>2</sub> SO <sub>4</sub> )
	HP PLOT Molsieve	Agilent	TG-BOND Msieve 5A
	HP PLOT S	Agilent	TG-BOND Alumina (Na₂SO₄)
	HP-UPLOT	Agilent	TG-BOND U
	PoraBond Q	Agilent	TG-BOND Q
	PoraBond U	Agilent	TG-BOND U
	Molsieve 5A PLOT	Supelco	TG-BOND Msieve 5A
	PLT-5A	Quadrex	TG-BOND Msieve 5A
	Rt-Alumina Bond (KCI)	Restek	TG-BOND Alumina (KCI)
	Rt-Alumina Bond (Na <sub>2</sub> SO <sub>4</sub> )	Restek	TG-BOND Alumina (Na <sub>2</sub> SO <sub>4</sub> )
	Rt-Msieve 5A	Restek	TG-BOND Msieve 5A
	Rt-Q-BOND	Restek	TG-BOND Q
	Rt-QS-BOND	Restek	TG-BOND Q+
	Rt-S-BOND	Restek	TG-BOND S
	Rt-U-BOND	Restek	TG-BOND U
	Supel-Q-PLOT	Supelco	TG-BOND Q

# GC column selection by application

<ul> <li>Recommended</li> <li>Alternative</li> </ul>	TG-1MS, TG-1MT, TR-1MS	1	TG-35MS, TG-35MS AMINE, TR-35MS	TG-17MS, TG-17SiIMS	TG-1301MS	TG-1701MS, TR-1701			TG-WaxMS B	TG-PAH	TG-POLAR	TG-024, TG-0245IIVIS	1G-200MS TG-225MS	TG-5HT TR-5HT	TG_XI BMS	TG-VRX. TG-VMS	TG-0CP I, TG-0CP II	TG-OPP I, TG-OPP II	TG-ALC Plus I, TG-ALC Plus II	_	TR-V1	TR-FAME	TR-Simdist	TR-524	TR-525	TG-PBDE	TR-8270	TR-DoA5Q	TR-DoA35	TR-Biodiesel (M)	TR-Biodiesel (F)	TR-Biodiesel (G)	TG-Dioxin TR-Dioxin 5MS/TG-Dioxinß	TR-Pesticide, TR-Pesticide II, TR-Pesticide III, TR-Pesticide IV	TR-PCB 8MS	TR-8095
Acids		•					•	•				_		+		_	-	-		•			_		$\rightarrow$		$\downarrow$		$\rightarrow$	$\downarrow$	$\rightarrow$				$\vdash$	_
Acid/neutral drugs		•	•	-					-+	-	+	+	_	_	+	_	+-	-			_		$\rightarrow$	$\rightarrow$	_	$\rightarrow$	+	$\rightarrow$	$\rightarrow$	$\rightarrow$	$\rightarrow$	$\rightarrow$			$\vdash$	_
Alcohols		•			•		•	•	•		•	•	•							•	•															
Alcohols in beverages					•		•	•	•		•									•	•															
Aldehydes							•	•	•		•									•																
Alditol acetates (sugars)		•					•	•	•				•	•			1			•		•													$\square$	
Amines – aliphatic		•	•		•		•		•		•	•									•															
Amines – aromatic		•	•		•		•		•		•	•									•															
Antidepressants		•	•																																	
Benzenes, substituted														•																						
Biodiesel – methanol																														•						
Biodiesel – fames						T			T	T	•								1		T	T	T	T	T	T	T	T	T	T	•	T			ΙT	
Biodiesel – glycerine									$\uparrow$		$\top$	$\uparrow$		$\uparrow$	$\uparrow$	1	1	1	$\square$			$\uparrow$	$\neg$	$\uparrow$	$\uparrow$	$\uparrow$	$\uparrow$	$\neg$	$\uparrow$	$\uparrow$	$\uparrow$	•			$ \uparrow\uparrow$	-
Blood alcohols	1								1		•	$\top$		$\uparrow$	1		1	1	•		1	1	1	1	$\uparrow$	1	1	$\uparrow$	$\uparrow$	1	$\uparrow$	1			$\square$	
Brominated flame retardants	+	•			$\mid \mid$	$\square$		$\square$	+	+	+	+	-	+	+	-	+	-	$\vdash$		-	+	+	+	+	•	+	+	+	+	+	+			++	-
Butter fat	1	•		+						+	+	+	+	•		+	+	+	$\left  - \right $		$\dashv$		+	+	+	+	+	$\dashv$	+	+	+	+			++	-
Carboxylic acids	1			1				•	+			+		+	+	+	+	1			+	+	+	+	+	+	+	+	+	+	+	+			++	-
Cigarette lighter fuel		•		1	•					-				╈	+	+	+	+			•			+		+	+	$\neg$		$\neg$	+	+			$\square$	-
Chlorinated aromatics	•	•	•	1		•				+	+		•	╈	+	+	+	+						1		+	1	1		+	+	+		•	$\square$	
Dioxins		•		•							+	╈		+	+	+	+	1						-		$\uparrow$	+	$\neg$	$\neg$	$\neg$	+	+	•		++	
Drugs of abuse	1		•				_					╈		+		+	1										1	•		$\neg$		+			$\vdash$	
Drugs of Abuse – THC												1		╈	1		$\uparrow$												•			1			$\square$	
Essential oils							•	•	•								1			•															$\square$	
Explosives																	1																			•
Fames											•		•	•			1					•													$\square$	
Glucose – methylated				-							+	╈	+	╈	+	+	┼	-					•	+		+	+	$\neg$	$\neg$	$\dashv$	+	+			$\vdash$	-
Herbicides		•	•	•		•	•	•	•		•		•	┼	+	+	•	+		•								$\neg$		$\neg$		$\uparrow$		•	$\square$	
Ketones				•	•	•	•	•	•		-		• •	+	+	+-	+	+		•	•	•	-	+	-	+	+	+	+	+	+	+			++	-
				-	•	-	-	-	-	+				+	+	_	+-		$\left  \right $	-	•	-	_	+	_	+	_	+	_	+	+	+			++	_
Monomers				-	•								_	+	+		+		$\left  \right $		•	-	_	_	_	_	+	$\dashv$	+	$\dashv$	+	+			$\vdash$	_
Nitroaromatics		•	•	•		•	•	•	•	_	•			_			_	<u> </u>		•											$\rightarrow$				$\square$	
Organic acids								•				+		_		_	_	_					_				$\downarrow$		$\rightarrow$	$ \rightarrow$					$\vdash$	
Organochlorine pesticides	•	•	•	•		•			$\rightarrow$	$\rightarrow$	+	-	•	+	+	_	•	-			_		$\rightarrow$	$\rightarrow$	_	$\rightarrow$		$\rightarrow$	_	$\rightarrow$	$\rightarrow$	+		•	$\vdash$	_
Organophosphorous pesticides	•	•	•	•				_	_			+		-	-	_	-	•			_		_	_	_	_	+	$\dashv$	$\rightarrow$	$\dashv$	$\rightarrow$	+		•	$\vdash$	_
Pahs	•	•	•	•		•		•	_			+		•	-	_	+-	-			_	_	_	-	_	-	+	-	$\rightarrow$	$\dashv$	+	+			++	_
Paraffins	•	•		-					-			+		_	+	_	+-				_	_	_	-+		-+	+	$\rightarrow$	$\rightarrow$	$\rightarrow$	+	$\rightarrow$			$\left  \right $	_
Pcbs Pesticides		•		-					-+	+	+	+	_	+		_	+		$\left  \right $		$\rightarrow$	-	$\rightarrow$	$\rightarrow$		$\rightarrow$	+	$\rightarrow$	$\rightarrow$	$\dashv$	$\rightarrow$	+		•	•	_
Petroleum		•		-								+		+	_	-	+	-	$\left  \right $	_	_	-	•	-	_	-	+	+	-	+	+	+		•	$\vdash$	_
				-						_		+		+	-	+-	+-	-	$\left  \right $	_	-	-	•	-	-	+	+	+	-	+	+	+			++	_
Phenols		•	•				•	•	•		•		•	_	_	_	_	-			_		_	_		_	$\downarrow$	$ \rightarrow$		$ \rightarrow$					$\vdash$	_
Phthalates		•	•	_					_			_		+	•		_	-		•										$\downarrow$	-+	_			$\vdash$	_
Plant sterols	_	•	•	•					_		+	+		+	+	_	+	-			_		_	_	_	$\rightarrow$	+	$\rightarrow$	$\rightarrow$	$\dashv$	$\rightarrow$	+		•	$\vdash$	_
Polyethylene				-								+	_	•		_	-	-			_		_	$\rightarrow$		$\rightarrow$		$\rightarrow$	_	$\dashv$	_	_			$\vdash$	_
Polymers	•			-					$\rightarrow$	+	+	+	_	•	+	+-	+		$\left  \right $		$\rightarrow$	$\rightarrow$	$\rightarrow$	$\rightarrow$	$\rightarrow$	$\rightarrow$	+	+	$\rightarrow$	+	+	+			++	_
Polywax	•	•	•	-					-+	+	+	+	_			+-	+		$\left  \right $		$\rightarrow$	$\rightarrow$	$\rightarrow$	+	_	$\rightarrow$	+	+	$\rightarrow$	+	+	+			$\vdash$	_
Pyrethroids Sedatives	•	•	•	•		•			$\rightarrow$	+	+	+	_	+	+		+		$\left  \right $		$\rightarrow$	_	$\rightarrow$	+	_	+	+	+	+	$\dashv$	+	+		•	++	_
Semivolatiles	•	•	•	-					-+	-	+	+	-	+	+		+		$\left  \right $	_	-+	+	-	+	•	+		+	+	+	+	+			++	_
Silicon oil	+ -	-		-	$\left  - \right $				-	-+	+	+	-	•	+	+-	+	+	$\left  - \right $		-+	-		-	-	+	•	+	+	+	+	+			++	_
				-			_		+	+	+	+	-	┦	+	+-	+		$\left  - \right $		$\rightarrow$			-	+	+	+	+	+	+	+	+			++	_
Solvents				-	•		•	•	•		• •		_	-	_	_	-			•	•		-		_			-	$\downarrow$	$\downarrow$	+	+			++	_
Terpenes		•		-							_	+	_	+	_	_	-				-+	-	_	+	+	+	+	-	-	-	+	+		•	++	_
Triglycerides		•		-							_	+	_	•	1	_	-						_	-	+	-	+	-	-	-	+	+			++	_
Trph	•	•		-		$\square$			-			+	_	+	+	_	-	-	$\mid \mid$			-		+	+	+	+	-	$\dashv$	+	+	+			$\vdash$	_
Volatiles		•			•		•	•	•		• •	•				•				•	•			•											$\square$	
Xylenes	•	•		1			•	•	•									1		•			•					- 1		- 1						1

## GC column selection by U.S. pharmacopeia specifications

The USP specifications are listed below with the appropriate Thermo Scientific GC column offerings included for your convenience. In some cases, there is more than one phase that matches the phase description. When in doubt, it is recommended that you consult the original complete method or contact our technical support team for additional information or help in choosing the correct column for your application.

USP Code	Description	Recommended Thermo Scientific phases							
G1	Dimethylpolysiloxane oil	TG-1MS							
		TG-1MT							
		TR-1MS							
G2	Dimethylpolysiloxane gum	TG-1MS							
		TG-1MT							
		TR-1MS							
G3	50% Phenyl-50% Methylpolysiloxane	TG-17MS							
		TR-50MS							
		TG-17SilMS							
G5	3-Cyanopropylpolysiloxane	TR-FAME							
G6	Trifluoropropyl Methylpolysiloxane	TG-200MS							
G7	50% Cyanopropyl Phenylmethyl Polysiloxane	TG-225MS							
G16	Polyethylene Glycol Compound (ave. mol. wt. ~15,000)	TG-WaxMS							
	with Diepoxide Linker	TG-WaxMT							
		TR-WaxMS							
		TR-Wax							
G19	50% Cyanopropyl 50% Phenylmethyl Polysiloxane	TG-225MS							
G20	Polyethylene Glycol (ave. mol. wt. of 380 – 420)	TG-WaxMS							
	· · · · · · · · · · · · · · · · · · ·	TG-WaxMT							
		TR-WaxMS							
		TR-Wax							
G27	5% Phenyl-95% Methylpolysiloxane	TG-5MS							
		TG-5MT							
		TR-5MS							
G36	1% Vinyl-5% Phenylmethylpolysiloxane	TR-5MS							
		 TR-5							
G38	Phase G1 containing a small percentage of tailing inhibitor	TG-5MS							
		TG-5MT							
		TR-5MS							
		TR-5							
G42	35% Phenyl-65% Dimethylpolysiloxane	TG-35MS							
	(percentages refer to molar substitution)	TR-35MS							
G43	6% Cyanopropylphenyl-94% Dimethylpolysiloxane	TG-624							
	(percentages refer to molar substitution)	TR-V1							
		TG-624SilMS							
G46	14% Cyanopropylphenyl-86% Methylpolysiloxane	TG-1701MS							
-	· · · · · · · · · · · · · · · · · · ·	TR-1701							
G48	90% Biscyanopropyl 10% Cyanopropyl Phenyl Polysiloxane	TG-POLAR							

## GC column selection by ASTM method

Selected ASTM methods are listed below with the appropriate Thermo Scientific GC column offerings. In some cases, there is more than one phase or column dimension that can be used. When in doubt, it is recommended that you consult the original complete method or contact our technical support team for additional information or help in choosing the correct column for your application.

Method	Title	Recommended Thermo Scientific phases	Cat. no.
D1983	Fatty acid methyl ester composition	TG-WaxMS	26088-1420
D2245	Oils and oil acids in solvent-reducible paints	TR-FAME	260M154P
D2268	High-purity n-heptane and isooctane	TG-1MS	Inquire
D2306	C8 aromatic hydrocarbons	TG-WaxMS	26088-1540
D2360	Trace impurities in monocyclic aromatic hydrocarbons	TG-WaxMS	26088-1550
D2456	Polyhydric alcohols in alkyd resin	TG-WaxMS	26088-2980
D2580	Phenols in water	TG-5MS	26098-2230
D2753	Oil and oil acids	TR-FAME	260M154P
D2800	FAME analysis	TR-FAME	260M154P
D2804	Purity of methyl ethyl ketone	TG-WaxMS	26088-2980
D2887	Boiling range distribution of petroleum fractions	TR-SimDist	260S348P
D2998	Polyhydric alcohols in alkyd resin	TG-1MS	26099-2970
D2999	Monopentaerythritol in commercial pentaerythritol	TG-1MS	Inquire
D3009	Composition of turpentine	TG-WaxMS	26088-2240
D3054	Cyclohexane	TG-1MS	Inquire
D3168	Polymers in emulsion paints	TG-1MS	26099-2970
D3257	Aromatics in mineral spirits	TG-624	26085-3960
D3271	Solvent analysis in paints	TG-WaxMS	26088-2980
D3304	DCDa in anvironmental materiala	TG-5MS	26098-1540
D3304	PCBs in environmental materials	TR-PCB 8MS	26AJ148P
D3329	Purity of methyl isobutyl ketone	TG-WaxMS	26088-2980
		TG-624	26085-3960
D3432	Unreacted toluene diisocyanates in urethane prepolymers and coating solutions	TG-1MS	26099-3090
D3447	Purity of halogenated organic solvents	TG-624	26085-3960
D3452	Identification of rubber	TG-1MS	26099-3090
D3457	FAME analysis	TR-FAME	260M154P
D0504		TG-5MS	26098-3360
D3534	PCBs in water	TR-PCB 8MS	26AJ148P
D3545	Alcohol content and purity of acetate esters	TG-624	26085-3960
D3687	Alcohol content and purity of acetate esters	TG-WaxMS	26088-2980
D3695	Volatile alcohols in water by direct aqueous-injection GC	TG-WaxMS	26088-2980
D3710	Boiling range distribution of gasoline and gasoline fractions	TR-SimDist	260S348P
D3725	Fatty acids in drying oils	TR-FAME	Inquire
D3760	Isopropylbenzene (cumene)	TG-WaxMS	26088-1550
		TG-1MS	Inquire
D3797	o-Xylene	TG-WaxMS	26088-2360
D3798	p-Xylene	TG-WaxMS	26088-2360
D3871	Purgeable organic compounds in water using headspace sampling	TG-624	26085-4080
D3893	Purity of methyl amyl ketone and methyl isoamyl ketone	TG-624	26085-3960
D3973	Low molecular weight halogenated hydrocarbons in water	TG-624	26085-3960
D4059	PCBs in insulating liquids	TG-5MS	26098-1540
		TR-PCB 8MS	26AJ148P
D4415	Dimer in acrylic acid	TG-WaxMS	26088-1430

# GC column selection by ASTM method (continued)

Method	Title	Recommended Thermo Scientific phases	Cat. no.
D4443	Residual vinyl chloride monomer content in ppb range in homo- and co-polymers by headspace GC	TG-624	26085-3960
D4735	Trace thiophene in refined benzene	TG-WaxMS	26088-2250
D4773	Propylene gycol monomethyl ether, dipropylene glycol monomethyl ether, and propylene glycol monomethyl ether acetate	TR-5	260E470P
D4806	Denatured fuel ethanol for blending with gasoline for use as automotive spark-ignition engine fuel	TG-1MS	Inquire
D4864	Traces of methanol in propylene concentrates	TG-5MS	Inquire
D4947	Chlordane and heptachlor in indoor air	TG-5MS	26098-3360
D5060	Impurities in high-purity ethylbenzene	TG-WaxMS	26088-2360
D5075	Nicotine in indoor air	TG-5MS	26098-2970
D5134	Petroleum naphthas through n-nonane	TG-1MS	Inquire
D5135	Styrene	TG-WaxMS	26088-2360
D5399	Boiling point distribution of hydrocarbon solvents	TR-SimDist	260S348P
D5441	Methyl t-butyl ether	TG-1MS	Inquire
D5442	Petroleum waxes	TG-1MS TG-5MS	26099-1430 26098-1300
D5480	Motor oil volatility	TG-5MS	Inquire
D5501	Ethanol content of denatured fuel ethanol	TG-1MS	Inquire
D5599	Oxygenates in gasoline by oxygen selective FID	TG-1MS	26099-3080
D5623	Sulfur compounds in light petroleum liquids using sulfur selective detection	TG-1MS	Inquire
D5713	High purity benzene for cyclohexane feedstock	TG-1MS	Inquire
D5739	Oil spill source identification using positive ion electron impact low resolution MS	TG-5MS	26098-1420
D5769	Benzene, toluene and total aromatics in finished gasolines	TG-1MS TG-624 TG-624SiIMS	26099-3080 26085-3330 26059-3330
D5790	Purgeable organic compounds in water	TG-5MS	26098-1420
D5812	Organochlorine pesticides in water	TG-1701MS TG-17MS TG-WaxMS	26090-1420 26089-1420 26088-1550
D5917	Trace impurities in monocyclic aromatic hydrocarbons	TR-FAME	260M154P
D5974	Fatty and rosin acids in tall oil fraction products	TG-1MS	Inquire
D5986	Oxygenates, benzene, toluene, C8-C12 aromatics and total aromatics in finished gasoline by GC/FTIR	TG-5MS	26098-1420
D6160	PCBs in waste materials	TR-SimDist	260S250P
D6352	Boiling range distribution of petroleum fractions	TG-1MS TR-SimDist	Inquire 260S250P
D6417	Engine oil volatility	TG-1MS	Inquire
D6584	Free and Total Glycerin in B-100 Biodiesel	TR-BioDiesel (G)	26AF024P
D6729	Individual components in spark ignition engine fuels	TG-1MS	Inquire
D6730	Individual components in spark ignition engine fuels using precolumn	TG-5MS TG-624	26098-2960 26085-4080
E202	Ethylene glycols and propylene glycols	TR-5	260E470P
E475	Di-tert-butyl peroxide	TG-1MS	Inquire
E1616	Acetic anhydride	TG-WaxMS	26088-3090
E1863	Acrylonitrile	TR-SimDist	260S250P

## GC column selection by U.S. EPA drinking water test method

Selected EPA drinking water methods are listed below with the appropriate Thermo Scientific GC column offerings. In some cases, there is more than one phase or column dimension that can be used. When in doubt, it is recommended that you consult the original complete method or contact our technical support team for additional information or help in choosing the correct column for your application.

Method	Title	Recommended Thermo Scientific phases	Cat. no.
501.3	Trihalomethanes	TG-624	26085-3960
502.1	Valatile balageneted compounds	TG-624	26085-4080
302.1	Volatile halogenated compounds	TR-5MS	260F396P
502.2	Volatile organic compounds	TG-624	26085-4080
302.2	volatile organic compounds	TG-624	26085-3320
503.1	Volatile aromatic and unsaturated organics	TG-624	26085-4080
505.1	volatile aromatic and unsaturated organics	TR-5MS	260F396P
504	EDB and DBCP	TR-5MS	260F396P
004		TG-5MS	26098-2240
504.1	EDB and DBCP	TR-5MS	260F396P
504.1		TG-5MS	26098-2240
506	Phthalates and adipates	TG-1MS	26099-1430
300		TG-5MS	26098-1430
		TG-5MS	26098-1420
507	Organonitrogen and organophosphorus pesticides	TG-5MT	26M98-1420
007		TG-17MS	26089-1420
		TG-17SiIMS	26072-1420
509	Ethylene thiourea	TG-1701MS	26090-1420
		TG-WaxMS	26088-1300
513	Dioxin	TG-5MS	26098-1540
515	DIOXIT	TG-5MT	26M98-1540
515.2	Chlorinated herbicides	TG-5MS	26098-1430
515.2		TG-17MS	26089-1430
		TR-524	26RV495P
		TG-624	26085-4080
524.1	Volatile organic compounds	TG-624	26085-3320
		TG-624SilMS	26059-4080
		TG-624SiIMS	26059-3320
		TR-524	26RV495P
524.2	Volatile organic compounds	TG-624	26085-4080
		TG-624	26085-3320
		TG-VMS	26080-4950
		TR-525	26RX142P
525.1	Semi-volatile organic compounds	TG-5MS	26098-1420
	- ·	TG-624SiIMS TG-624SiIMS	26059-4080 26059-3320
525.2	Semi-volatile organic compounds	TR-525	26RX142P
		TG-5MS	26098-1420
527	Selected pesticides and flame retardants	TR-527	26RF142P
	•	TG-5MS	26098-1420
548.1	Endothall	TG-1MS	26099-1430
		TG-5MS	26098-1420
551	Chlorinated disinfection by-products/chlorinated	TG-5MS	26098-1420
	solvents	TG-1701MS	26090-2240
552	Haloacetic acids	TG-1701MS	26090-1430
		TG-35MS	26094-1430
552.1	Haloacetic acids and dalapon	TG-1701MS	26090-1430
332.1	παιθαύετις ασίας απα αθάμυπ	TG-35MS	26094-1430

## GC column selection by U.S. EPA waste water test method

Selected EPA waste water methods are listed below with the appropriate Thermo Scientific GC column offerings. In some cases, there is more than one phase or column dimension that can be used. When in doubt, it is recommended that you consult the original complete method or contact our technical support team for additional information or help in choosing the correct column for your application.

Method	Title	Recommended Thermo Scientific phases	Cat. no.
601	Purgeable halocarbons	TG-624	26085-4080
001	Turgeable halocarbons	TG-624	26085-3320
		TG-624	26085-4080
602	Purgeable aromatics	TG-5MS	26098-2960
		TG-5MT	26M98-2960
		TG-624	26085-4080
603	Acrolein and acrylonitrile	TG-5MS	26098-2960
		TG-5MT	26M98-2960
		TG-5MS	26098-1420
604	Phenols	TG-5MT	26M98-1420
		TG-35MS	26094-1420
		TG-5MS	26098-1420
606	Phthalate ester	TG-5MT	26M98-1420
		TG-35MS	26094-1420
		TG-5MS	26098-1420
607	T         T           608.1         Organochlorine pesticides in industrial and municipal water         T	TG-5MT	26M98-1420
		TG-35MS	26094-1420
608.1	Organochlorine pesticides in industrial and municipal water	TG-5MS	26098-2240
608.2	Organochlorine pesticides in wastewater	TG-5MS	26098-2240
		TG-5MS	26098-1430
609	Nitroaromatics and isophorone	TG-35MS	26094-1430
		TG-5MS	26098-1420
610	Polynuclear aromatic hydrocarbons	TG-5MT	26M98-1420
		TG-5MS	26098-1430
611	Haloethers	TG-35MS	26094-1430
		TG-5MS	26098-1430
612	Chlorinated hydrocarbons	TG-35MS	26094-1430
		TG-5MS	26098-1540
613	Dioxin	TG-5MT	26M98-1540
		TG-5MS	
		TG-5MT	26098-1420 26M98-1420
614	Organophosphorous pesticides in industrial and municipal water	TG-17MS	26089-1420
		TG-17SilMS	26072-1420
		TG-5MS	26098-1420
614.1	Organophosphorous pesticides in wastewater	TG-5MT	26M98-1420
014.1	organophosphorous positiones in wastewater	TG-17MS	26089-1420
		TG-5MS	26098-1420
615	Chlorinated herbicides in industrial and municipal water	TG-5MT	26098-1420 26M98-1420
510		TG-17MS	26089-1420
		TG-1MS	26099-1420
616	C, H, and O compounds	TG-5MS	26099-1420
010		TG-5MT	26M98-1420
		TG-5MS	26098-1420
617	Organohalide pesticides and PCBs in industrial and municipal water	TG-5MT	26098-1420 26M98-1420
618	Volatile pesticides in industrial and municipal water	TG-1MS TG-5MS	26099-2240 26098-2240
C10	Triazingo, postigidae and DODe is industrial and recursing to the		
619	Triazines, pesticides and PCBs in industrial and municipal water	TG-35MS	26094-1430
620	Diphenylamine in industrial and municipal water	TG-1MS	26099-1430
	, , ,	TG-5MS	26098-1430
		TG-5MS	26098-1420
622	Organophosphorous pesticides in industrial and municipal water	TG-5MT	26M98-1420
		TG-17MS	26089-1420

## GC column selection by U.S. EPA waste water test method (continued)

Method	Title	Recommended Thermo Scientific phases	Cat. no.
		TG-5MS	26098-1420
622.1	Thiophosphate pesticides	TG-5MT	26M98-1420
		TG-35MS	26094-1420
		TG-624	26085-4080
		TG-624	26085-3320
624	Purgeables	TG-624SilMS	26059-4080
		TG-624SiIMS	26059-3320
		TG-VMS	26080-4950
		TG-5MS	26098-1420
625	Base/neutrals and acids	TG-5MT	26M98-1420
	niophosphate pesticides	TG-5MS	26098-1430
		TG-5MS	26098-1430
627	Dinitroaniline pesticides in industrial and municipal water Dithiocarbamate pesticides such as carbon disulfide	TG-35MS	26094-1430
		TG-5MS	26098-1420
630.1	Dithiocarbamate pesticides such as carbon disulfide	TG-5MS	26098-1430
	·	TG-5MT	26M98-1420
		TG-5MS	26098-1420
c00	Orenersiteren estisiden	TG-5MT	26M98-1420
633	Organonitrogen pesticides	TG-17MS	26089-1420
	Dithiocarbamate pesticides such as carbon disulfide Organonitrogen pesticides Neutral nitrogen-containing pesticides	TG-17SiIMS	26072-1420
		TG-5MS	26098-1420
633.1	Neutral nitrogen-containing pesticides	TG-5MT	26M98-1420
		TG-35MS	26094-1420
		TG-5MS	26098-1420
634	Thiocarbamate pesticides	TG-5MT	26M98-1420
	·	TG-35MS	26094-1420
		TG-5MS	26098-1420
645	Amine pesticides and lethane in industrial and municipal water	TG-5MT	26M98-1420
		TG-35MS	26094-1420
		TG-5MS	26098-1420
646	Dinitro aromatic pesticides	TG-5MT	26M98-1420
	·	TG-35MS	26094-1420

## GC column selection by U.S. EPA solid waste test method

Selected EPA solid waste methods are listed below with the appropriate Thermo Scientific GC column offerings. In some cases, there is more than one phase or column dimension that can be used. When in doubt, it is recommended that you consult the original complete method or contact our technical support team for additional information or help in choosing the correct column for your application.

Method	Title	Recommended Thermo Scientific phases	Cat. no.
00100	Helegeneted veletile organize	TG-624	26085-4080
8010B	Halogenaled volatile organics	TG-624	26085-3320
8011	EDD and DDCD	TG-5MS	26098-1420
0011	EDD and DDGP	TG-5MT	26M98-1420
		TG-624	26085-4080
8015B	Non-halogenated volatile organics	TG-5MS	26098-2960
		TG-5MT	26M98-2960
		TG-624	26085-4080
8020A	Aromatic volatile organics	TG-5MS	26098-2960
		TG-5MT	26M98-2960
		TG-624	26085-4080
8021A	15B       Non-halogenated volatile organics         20A       Aromatic volatile organics         21A       Halogenated and aromatic volatile organics         30A       Acrolein and acrylonitrile	TG-5MS	26098-2960
		TG-5MT	26M98-2960
8030A	Acrolein and acrylonitrile	TG-624	26085-4080
8031	Acrylonitrile	TG-624	26085-3390
8032	Acrylamide	TG-624	26085-3390

# GC column selection by U.S. EPA solid waste test method (continued)

Method	Title	Recommended Thermo Scientific phases	Cat. no.
		TG-5MS	26098-1420
8040A	Phenols	TG-5MT	26M98-1420
		TG-35MS	26094-1420
8060	Phthalate esters	TG-5MS	26098-1420
0000	Philipalale esters	TG-5MT	26M98-1420
0001	Detector estera	TG-5MS	26098-1420
8061	Phthalate esters	TG-5MT	26M98-1420
8070	Nitrosamines	TG-5MS	26098-1430
		TG-5MS	26098-2230
		TG-5MT	26M98-2q230
8081	Organochlorine pesticides and PCBs	TG-17MS	26089-1420
		TG-17SiIMS	26072-1420
		TG-OCP I/II	26078-5760/26077-1430
8090	Nitroaromatics and cyclic ketones	TG-5MS	26098-1430
8095	Explosives	TR-8095	260P123P
		TG-5MS	26098-1420
8100	Polynuclear aromatic hydrocarbons	TG-5MT	26M98-1420
		TG-5MS	26098-1420
8110	Haloethers	TG-5MT	26M98-1420
8120A	Chlorinated hydrocarbons	TG-5MS	26098-1430
8121		TG-5MS	26098-1430
0121	Chiomateu nyurocarbons	TG-5MS	26098-1420
8140	Organophosphorous pesticides	TG-5M5 TG-5MT	26M98-1420
0140	40 Organophosphorous pesticides	TG-17MS	26089-1420
	0 Organophosphorous pesticides		26098-1420
8141A	Organophoenhorous posticidos	TG-OPP/TG OPP II	26M98-1420
0141A	organophosphorous pesticides	TG-UPP/TG UPP II	26089-1420
		TG-5MS	26098-1420
		TG-5MT	26M98-1420
8150B	Chlorinated herbicides	TG-17MS	26089-1420
		TG-OCP I/TG-OCP II	26076-2240/26075-5760
		TG-5MS	
		TG-5MT	26098-1420
8151	Chlorinated herbicides	TG-17MS	26M98-1420
		TG-OCP I/TG-OCP II	26089-1420
		TG-624	26085-4080
		TG-624	26085-3320
8240B	Volatile organic compounds	TG-624SilMS	26059-4080
		TG-624SilMS	26059-3320
		TG-5MS	26098-1420
8250A	Semi-volatile organic compounds	TG-5MS	26098-1430
	31       Organochlorine pesticides and PCBs         20       Nitroaromatics and cyclic ketones         25       Explosives         20       Polynuclear aromatic hydrocarbons         20       Polynuclear aromatic hydrocarbons         20       Haloethers         20A       Chlorinated hydrocarbons         21       Chlorinated hydrocarbons         20       Organophosphorous pesticides         21       Organophosphorous pesticides         20B       Chlorinated herbicides         20B       Chlorinated herbicides         20B       Volatile organic compounds         20A       Semi-volatile organic compounds	TG-5MT	26M98-1420
		TG-624	26085-4080
8260A	Volatile organic compounds	TG-624	26085-3320
		TG-VMS	26080-4950
		TG-5MS	26098-1420
8270B	Semi-volatile organic compounds	TG-5MS	26098-1430
8270B		TG-5MT	26M98-1420
8270C	Semi-volatile organic compounds	TR-8270	26RF296P
	· · · · · · · · · · · · · · · · · · ·	TG-5MS	26098-1540
8280	Polychlorinated dioxins and furans	TG-5MT	26M98-1540
8290		TG-5MS	26098-1540
	Polychlorinated dioxins and furans		

## GC column selection by NIOSH method

Selected NIOSH methods are listed below with the recommended Thermo Scientific GC column offerings included for your convenience. There may be more than one phase or column dimension that can be used. When in doubt, it is recommended that you consult the original complete method or contact our technical support team for additional information or help in choosing the correct column for your application.

Method	Title	Recommended Thermo Scientific phases	Cat. no.
801	Aerobic bacteria	TR-FAME	Inquire
1001	Methylene chloride	TG-1MS	26099-1430
1002	Chloropropo	TG-1MS	26099-2960
1002	Chloroprene	TG-1MT	26M99-2960
1003	Halogenated hydrocarbons	TG-624	26085-3390
		TG-624SilMS	26059-3390
1004	Dichloroethyl ether	TG-1MS	Inquire
1005	Methylene chloride	TG-WaxMS	26088-1430
1010	Epichlorohydrin	TG-WaxMS	Inquire
1011	Ethyl bromide	TG-WaxMS	26088-2240
1013	Propylene dichloride	TG-WaxMS	Inquire
1015	Vinylidene chloride	TG-624	Inquire
1016	1,1,2,2-Tetrachloro-2,2-difluoroethane and 1,1,2,2-tetrachloro-1,2-difluoroethane	TG-WaxMS	26088-2240
1018	Dichlorodifuoromethane, 1,2-dichlorotetrafluoroethane and chlorodifluoromethane	TG-1MS	26099-2970
1020	1,1,2-Trichloro-1,2,2-trifluoroethane	TG-WaxMS	26088-1430
1300	Ketones 1	TG-WaxMS	26088-2240
1301	Ketones 2	TG-WaxMS	26088-2240
1302	N-Methyl-2-pyrrolidone	TG-5MS	26098-2970
1400	Alcohols 1	TG-WaxMS	26088-2240
1401	Alcohols 2	TG-WaxMS	26088-2240
1402	Alcohols 3	TG-WaxMS	26088-2240
1403	Alcohols 4	TG-WaxMS	26088-1430
1450	Esters 1	TG-WaxMS	26088-2240
1451	Methyl cellosolve acetate	TG-5MS	26098-2970
1453	Vinyl acetate	TG-5MS	26098-2970
1454	Isopropyl acetate	TG-1MS	26099-2970
1457	Ethyl acetate	TG-WaxMS	26088-2970
1458	Methyl acetate	TG-WaxMS	26088-2970
1501	Aromatic hydrocarbons	TG-WaxMS	26088-2970
1550	Naphthas	TG-1MS	26099-1540
1000	Napinilas	TG-1MT	26M99-1540
1551	Turpentine	TG-1MS	26099-1540
		TG-1MT	26M99-1540
1552	Terpenes	TG-WaxMS	26088-3100
1601	1,1-Dichloro-1-nitroethane	TG-1MS	Inquire
1602	Dioxane	TG-5MS	26098-2970
1604	Acrylonitrile	TG-WaxMS	26088-2240
1606	Acetonitrile	TG-WaxMS	26088-2970
1608	Glycidol	TG-WaxMS	Inquire
1609	Tetrahydrofuran	TG-WaxMS	26088-2240
1610	Ethyl ether	TG-1MS	26099-2970
1611	Methylal	TG-WaxMS	Inquire
1612	Propylene oxide	TG-5MS	26098-2970
1613	Pyridine	TG-5SilMS	26096-2970
1614	Ethylene oxide	TG-WaxMS	Inquire
1615	Methyl-tert-butyl ether	TG-1MS	26099-2240
2000	Methanol	TG-35MS	26094-2980
2004	Dimethylacetylamide and dimethylformamide	TG-WaxMS	26088-2240

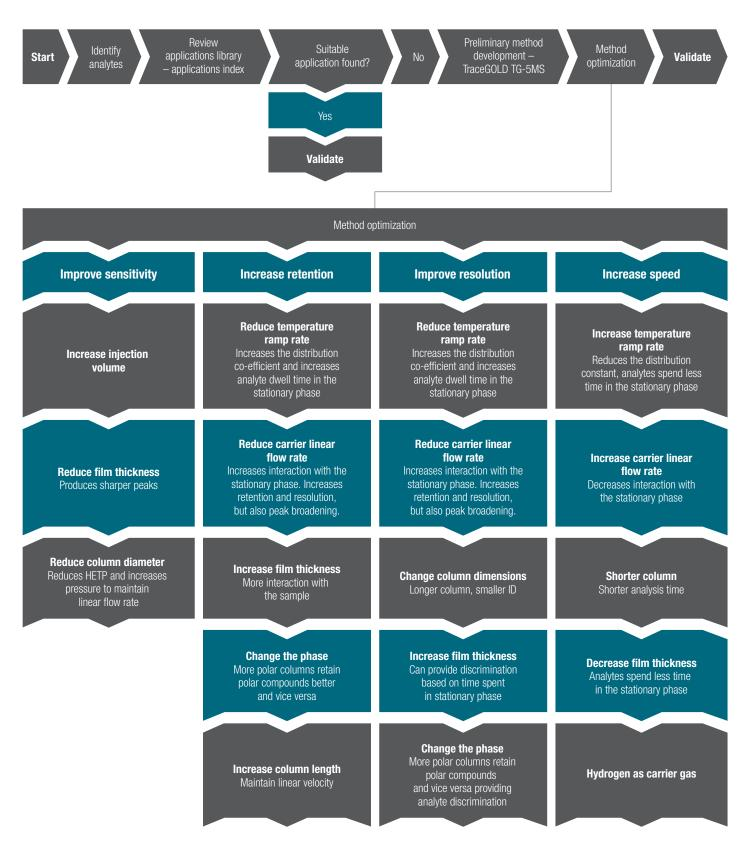
# GC column selection by NIOSH method (continued)

Method	Title	Recommended Thermo Scientific phases	Cat. no.
2005	Nitroaromatics	TG-5MS	26098-2250
		TG-5MT	26M98-2250
007	Aminoethanol compounds 1	TG-5MS	Inquire
2010	Aliphatic amines	TG-5MS	26098-1420
		TG-5MT	26M98-1420
2012	n-Butylamine	TG-5MS	26098-1420
047	A strain of the Strain of Strain strain	TG-5MT	26M98-1420
2017	Aniline, o-toluidine and nitrobenzene	TG-5MS	26098-2970
500	Methyl ethyl ketone	TG-1MS	26099-2970
2505	Furfuryl alcohol	TG-1MS	26099-1420
		TG-1MT	26M99-1420
520	Methyl bromide	TG-1MS	26099-2970
2529	Furfural	TG-5MS	26098-2960
		TG-5MT	26M98-2960
536	Valeraldehyde	TG-5MS	26098-1310
2537	Methyl methacrylate	TG-35MS	26094-2980
2541	Formaldehyde	TG-WaxMS	26088-2240
2542	Mercantans	TG-1MS	26099-2960
.J4Z	INCI Capital IS	TG-1MT	26M99-2960
2546	Cresols and phenol	TG-WaxMS	26088-1430
2549	Valatila argania compounda (corooning)	TG-1MS	26099-2960
.049	volatile organic compounds (screening)	TG-1MT	26M99-2960
2550	Benzothiazole in asphalt fume	TG-1MS	26099-2970
2551	Nicotine	TG-5MS	26098-2970
	Formaldehyde Mercaptans Cresols and phenol Volatile organic compounds (screening) Benzothiazole in asphalt fume	TG-5MS	26098-1420
511	Monometnyianiine	TG-5MT	26M98-1420
0510	Tatranitramathana	TG-1MS	26099-1420
513	Tetranitromethane	TG-1MT	26M99-1420
5020	Dibutyl phthalate and di(2-ethylhexyl) phthalate	TG-1MS	26099-1300
0020	Dibutyi pittilalate allu ul(2-etilyinexyi) pittilalate	TG-1MT	26M99-1300
5515	Polynuclear aromatic hydrocarbons	TG-1MS	26099-3090
519	Endrin	TG-1MS	26099-3090
523	Glycols	TG-35MS	26094-2980
5600	Organophosphorus pesticides	TG-5MS	26098-2970
		TG-17MS	26089-1420
5602	Chlorinated organonitrogen herbicides (air sampling)	TG-17SilMS	26072-1420
		TG-1MS	26099-1420
5701	Resorcinol	TG-1MT	26M99-1420
		TG-17MS	26089-1420
9200	Chlorinated organonitrogen herbicides (hand wash)	TG-17SilMS	26072-1420
		TG-17MS	26089-1420
9201	Chlorinated organonitrogen herbicides (dermal patch)	TG-17SilMS	26072-1420

# GC technical information

### GC method selection and optimization

The following flow chart briefly describes the common steps in GC method development and optimization.



## GC troubleshooting

Before you start any troubleshooting, it is essential to observe safe laboratory practices. Know the chemical and physical properties of any solvents used and have the appropriate Material Safety Data Sheets (MSDSs) readily available. All electrically powered instruments should be shut down and unplugged before starting. Eye protection should also be worn.

The following table lists common GC problems encountered, the possible causes and solutions for your quick reference.

Symptom	Cause	Recommended solutions
Baseline related problem	ns	
Baseline drifting	Accumulation of stationary phase	Remove the end section of the column
-	Carrier gas cylinder pressure too low to allow control	Replace the carrier gas cylinder. Increase the pressure
	Drifting carrier gas or combustion gas flows	Check the gas controllers
	Accumulation of impurities in the column	Check impurity levels in the gas source. Use correct gas purity. Replace or install appropriate Gas Filters
Baseline falling	Carrier gas leak in the system	Perform a leak test. Check the tightness of the connections on the carrier gas line
	Column is baking out	Allow enough time for the column to stabilize
Baseline falling away	Purge valve left closed during acquisition	Alter the GC program. See your GC user manual for details
slowly after a high initial	Inadequate purge flow rate	Increase the purge flow rate
value	Purge valve left closed for too long	Shorten the purge time
	Solvent tail peak	Increase the solvent delay. Shorten the purge time
	Pre-filters are dirty. (when using a quadrupole MS detector)	Contact your service representative
Baseline rising	Accumulation of impurities in the column	Check impurity levels in the gas source. Use correct gas purity. Replace or install appropriate Gas Filters
	Contaminated detector	Check the detector and clean it
	There is bleeding from the GC column	Condition column. Change the column
	Air is leaking into the system	Trace and repair the leak.
Baseline rising under temperature program control	Column contaminated	Recondition the column
Baseline high standing	Carrier gas flow rate too high	Reduce the carrier gas flow
current	Column contaminated	Recondition the column
	Contaminated gases	Replace gas cylinders. Replace the gas filters
	Excessive column stationary phase bleeding	Check the oven temperature, ensuring that it doesn't exceed the column uppe limit. Recondition the column. Replace the column
	Loose connections	Ensure that all interconnections and screw connections are tight
Baseline irregular shape: dip after solvent peak	Detector contaminated	Bake out the detector. Clean the detector
Baseline irregular shape: s-shaped	Excessive column bleed during column temperature programming.	Reduce the upper column temperature. Bake out the column. Install a high temperature column
	Oxygen contamination is decomposing the stationary phase	Install oxygen filters in the carrier gas line. Check the pneumatic and inlet systems for leaks. Use correct gas purity with low oxygen content
Baseline high frequency	Contaminated detector	Isolate the detector from the electronics. If noise disappears, clean the collector
noise	Combustion gas flow too low or too high	Check the detector gas flows
	Column contaminated	Condition the column
	Contaminated detector gas supply	Check the gas purity and install appropriate filters
	Detector temperature higher than column maximum temperature	Reduce the detector temperature to the column temperature upper limit
	Loose column fittings	Tighten fittings accordingly
Baseline spiking	Column too close to flame. (when using an FID)	Lower the column to the correct position (2-3mm below the tip of the jet)
	Dirty jet or detector	Isolate the detector from the electronics. If the spiking disappears, clean the jet and the collector
	FID temperature too low. (when using an FID)	Increase the FID temperature to at least 150°C

# GC troubleshooting (continued)

Symptom	Cause	Recommended solutions
Peak-Related Problems		
Peaks broadening	Column flow too high	Reduce the flow to slightly above optimum
	Column flow too low	Increase the flow to slightly above optimum
	Split flow too low in split injection	Increase the flow to 40-50mL/min
	Column performances degraded	Test the column at the optimum flow rate
	Dirty injector	Clean or replace the liner
	Stationary phase accumulated in the outlet	Remove the last two coils from the column
	Detector base body temperature too low	Increase the temperature to 5°C below the column maximum
	The sample is overloading the column	Reduce the amount and/or concentration of the sample
Double peaks	Injection speed too low	Inject more rapidly in a smooth motion
	Wrong autosampler injection speed or mode	Use a higher speed
Peak fronting	Column or detector overloaded	Decrease the injected amount. Decrease the analyte concentrations. Increase the split ratio
	Column temperature too low	Increase the temperature
	Stationary phase too thin	Use a thicker-film column
	Poor injection technique	Repeat, with better injection technique
Ghost peaks	Contaminated carrier gas	Replace the cylinder. Replace the filter
	Contamination from laboratory glassware	Ensure the glassware is clean and contamination-free
	Decomposition of injected sample	Decrease the injection port temperature. Use the on-column injection technique
	Dirty injection solution	Carry out adequate clean-up of sample prior to injection
Broad ghost	Contaminated inlet or pneumatics	Remove the column and bake out the inlet. Use a high-quality septum. Replace
peaks		the split vent filter. Install an in-line filter between the pneumatics and the inlet
	Incomplete elution of previous sample	Increase the final oven program temperature or total run time. Increase the column flow rate
Irregular, chair- shaped peaks	Solvent flooding of column	Increase the initial oven temperature. Reduce the injection volume (On-column). Install a retention gap (On-column)
No peaks after	Carrier gas flow too high	Reduce the carrier gas flow rate
solvent peak	Combustion gas flow incorrect	Check the combustion gas flow
	Detector contaminated	Bake out or clean the detector
	FID flame extinguished by solvent peak	Check the detector temperature and that flame is lit
	Too much sample injected	Inject less sample
	Incorrect column position in S/SL injector (too high)	Check the column position
No peaks at all	Clogged syringe needle	Replace or repair the syringe
	Column broken or disconnected	Check the column and connections
	Defective electrometer or amplifier	Check electrometer or amplifier and associated connections. Replace if required
	Defective recording device	Replace the recording device
	FID flame is out	Clean FID jet, check detector gas flows and re-light flame
	Incorrect column position in S/SL injector (too high)	Check the column position
Sample peak	Column degradation causing activity	Inject a test mixture and evaluate the column
tailing	Column/oven temperature too low	Increase the column/oven temperature. Do not exceed the recommended maximum temperature for the stationary phase.
	Column contaminated at inlet	Trim first 10-20cm from column and re-install in injector
	Glass wool or inlet liner causing activity	Replace with fresh silanized wool and a clean inlet liner
	Inlet temperature too low	Increase the inlet temperature
	Poor or obstructed column connections	Remake the column inlet connection
		Replace the column according to the column manufacturer's literature
	Wrong stationary phase	
Solvent neek	Wrong stationary phase	
Solvent peak	Incorrect column position in inlet	Reinstall the column
Solvent peak tailing		

Symptom	Cause	Recommended solutions
Unresolved	Carrier gas flow rate too high	Reduce the carrier gas flow rate
peaks	Column deteriorated	Replace the column
	Column temperature too high	Lower the column oven temperature
	Column too short	Use a longer column
	Incorrect column choice	Install a suitable column
	Injection technique is not adequate	Choose a correct injection technique
Discrete	Bleed from the GC column	Condition or change the column
high-intensity	Bleed from the septum	Replace the septum
contaminant peaks	Sample vial septa are contaminating the sample	Discard sample. Store samples upright, in a refrigerator. Use Teflon™ faced septa, with the Teflon facing downwards (i.e. towards the sample)
Results-related pro	blems	
Low reproducibility of peak area	Concentration not compatible with the dynamic range of the detection system	Ensure that the sample concentration is suitable for the detection system
	Inappropriate injection technique	Try a different injection technique
	Injection parameters inappropriate	Check the injection temperature. Check the flow rates
	Non reproducible sample injection technique	Evaluate the sample preparation sequences. Compare the results with a series of standard injections
	Leaking syringe or septum	Check and replace the syringe at regular intervals. Check and replace septum at regular intervals
	Leaks at the injection	Check the column connections. Run a leak check
	Poor injection technique	Carefully meter the injected amount. Use a clean, good-quality syringe
	Poor split flow or ratio control	Monitor the flow. Replace the in-line filter
Poor sensitivity increased retention time	Carrier gas flow rate too low	Increase the carrier gas flow rate. Locate and remove possible obstructions in the carrier gas line. Check the injector/column ferrules
Poor sensitivity with	Oven or injector parameters are not optimized	Adjust the oven parameters. Adjust the injector parameters
normal retention	Leaks in the GC carrier gas line	Run a leak test and correct leaks
time	Syringe leaks during injection	Replace syringe or piston seals, if applicable
	Split injection temperature too low	Increase the temperature of the injector
	Column is in poor condition, or wrong column type used	Condition the columns. Change the column
Retention times	Stationary phase deteriorated by oxygen	Use a carrier gas free of oxygen and water.
decreasing	and/or water	Replace or install appropriate gas filters
	Stationary phase loss due to column bleeding	Reduce the column temperature
Retention times	Increasing carrier leakage	Check the septum and column connections
increasing	Carrier gas supply running out	Replace the bottle
Low reproducibility	Drifting or unstable pneumatic controller	Monitor the column pressure or flow.
of retention times		Check and replace the controller if necessary
	Poor injection technique	Start the run at consistent time after injection
	Sample size is too large	Reduce the injected amount and/or volume
	Unstable column temperature	Check the main oven door and cooling flap. Monitor the column temperature
Retention times are	GC column is in poor condition	Condition the column. Change the column
inconsistent	Insufficient equilibration time set on GC	Increase equilibration time
	Poor injection	Repeat with better injection technique
	Oven temperature programmed to rise too quickly	Reduce oven temperature ramp rate
	Air is leaking into the system at the injector seal or the carrier gas manifold	Trace and repair the leak

### GC equations

#### Adjusted retention time (t<sub>R</sub>')

An analyte's retention time (t\_{\tiny R}) minus the elution time of an unretained peak (t\_{\tiny m}).

t<sub>R</sub>'= t<sub>R</sub>-t<sub>m</sub>

Adjusted retention time is also equivalent to the time the analyte spends in the stationary phase.

#### Capacity factor (k)

Expression that measures the degree of retention of an analyte relative to an unretained peak, where  $t_R$  is the retention time for the sample peak and  $t_m$  is the retention time for an unretained peak. A measurement of capacity will help determine whether retention shifts are due to the column (capacity factor is changing with retention time changes) or the system (capacity factor remains constant with retention time changes).

$$k = \frac{t_{R} - t_{m}}{t_{m}}$$

Thus, the higher the capacity factor, the longer the retention time.

#### Effective theoretical plates (N<sub>eff</sub>)

A measure of a column performance that accounts for the effects of unretained elution time, where  $t_{R}$ ' is the adjusted retention time and s is the standard deviation of the peak.

 $N_{eff} = \left(\frac{t_{R'}}{\sigma}\right)^2$ 

This value also remains constant as retention gaps and guards are used. Depending on the method of peak width calculation, different efficiencies can be reported. This leads to two popular measures:

$$N_{eff} = 16 \left(\frac{t_{R}}{W}\right)^2$$

Where W is the tangential peak width (13.4% peak height).

$$N_{eff} = 5.54 \left(\frac{t_{R'}}{W}\right)$$

Where W is the width measured at half height (50% peak height).

#### HEEP (H<sub>eff</sub>)

Height Equivalent to an Effective Plate.

 $H_{\text{eff}} = L/N_{\text{eff}}$ 

Where L is the column length. The smaller the  $N_{\mbox{\tiny eff}},$  the more efficient the column's performance.

#### HETP (H)

Height Equivalent to a Theoretical Plate is a measure of column efficiency where L is the column length and N is the number of theoretical plates.

H = L/N

HETP is based on actual (t\_R) rather than adjusted retention times (t\_R').

#### Linear velocity (u)

Mobile phase flow rate expressed in cm/s and is expressed as:

u = L/t<sub>m</sub>

Where L is the column length and  $t_{\rm m}$  is the breakthrough time of an unretained peak.

#### Phase ratio (β)

The ratio of the volume of mobile phase to the stationary phase. An important value when changing the column dimensions in a method.

$$\beta = \frac{\text{column ID (\mu m)}}{4 \text{ x film thickness (\mu m)}}$$

#### Resolution

A measure of the separation of two peaks taking into account both the difference in elution time and the peak widths.

$$\mathsf{R}_{s} = \frac{(\mathsf{t}_{2} - \mathsf{t}_{1})}{0.5\,(\mathsf{W}_{1} + \mathsf{W}_{2})}$$

Where  $t_2$  and  $t_1$  are the two retention times, and  $W_1$  and  $W_2$  are baseline peak widths.

#### Selectivity (a)

The relative retention of two adjacent peaks. Selectivity can be calculated using capacity factor.

$$\alpha = \frac{k_2}{k_1}$$

#### Trennzahl number

A value to describe a separation. The Trennzahl number is calculated from the resolution between two consecutive homologous hydrocarbons. The Trennzahl number represents the number of peaks that can be included between the two hydrocarbon peaks.

$$T_{z} = \left(\frac{t_{R2} - t_{R1}}{(W_{h})_{1} + (W_{h})_{2}}\right) - 1$$

Where  $t_{\mbox{\tiny R}}$  equals analyte retention time and  $W_{\mbox{\tiny h}}$  equals peak width at half height.

#### van Deemter equation

This is a relationship that considers the effect of linear velocity on the HETP or H, where

A accounts for eddy diffusion, B describes the molecular diffusion of the vapor in the direction of the column axis, C refers to the resistance to transfer from the stationary to mobile phase and u is the linear velocity of the mobile phase.

$$H = A + \frac{B}{u} + Cu$$

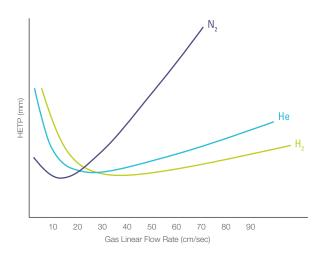
## Carrier gas choice

The choice of carrier gas is a compromise between a number of considerations, among them, efficiency and speed as well as availability, safety and cost. The three most common carrier gases used are nitrogen, helium and hydrogen.

Nitrogen shows the lowest HETP, making it the most efficient of the gases. High quality nitrogen is readily available and inexpensive compared to other options. However, the optimum flow rate to achieve nitrogen's very low HETP leads to long analysis times (see figure).

Helium has a slightly lower efficiency than nitrogen, but the optimum flow rate is higher. Also small changes in flow rate of helium around the optimum will not affect efficiency as greatly as with nitrogen.

For many, hydrogen is the carrier gas of choice. It shows higher efficiency than helium and at a higher flow rate. The variation in HETP with changes in flow rate is also far lower, making it more forgiving and reproducible. There is, however, a slight risk of an explosive atmospheric build-up in the oven.



A van Deemter plot of efficiency against linear flow rate for three carrier gases.

#### Recommended flow rates and velocities for capillary columns

Carrier gas	0.25n	nm ID	0.32mm ID		0.53mm ID	
	mL/min	cm/min	mL/min	cm/min	mL/min	cm/min
He	1	35	1.7	35	6	35
H <sub>2</sub>	1.6	50	2.6	50	7.5	50
N <sub>2</sub>	0.4	14	0.5	11	0.9	7

#### **Recommended detector gas flow rates**

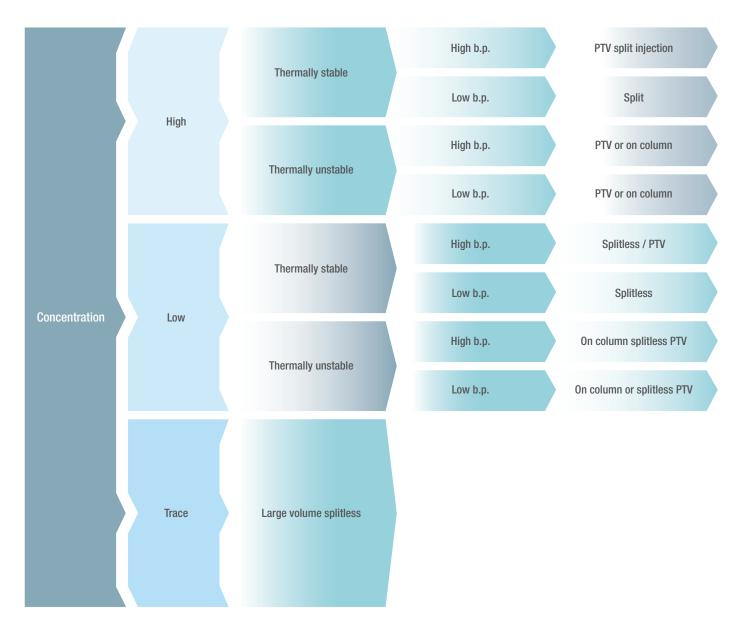
Detector	Air (mL/min)	H₂ (mL/min)	Make Up (mL/min)
ECD	_	_	35-40
FID	350	35	30
NPD	60	2.5	15
FPD	100	75	30

#### **Unretained compounds**

Detector	Analyte	
FID	Methane	
ECD	Methylene Chloride	
NPD	Acetonitrile	
TCD, MS	Methane, Butane	
PID, ELCD	Vinyl Chloride	

## Selection of injection method

The identification of the most appropriate injection method relies on the sample type and the boiling point to be used in the separation. The diagram below summarizes this selection process:



# Column conditioning (All Columns except TG-WaxMS, TRACE TR-1MS and TR-WaxMS)

It is recommended that before the column is subjected to any thermal gradients, all oxygen has been removed because the presence of oxygen in the system can shorten the column lifetime. Removal of oxygen can be achieved by purging the columns with oxygen-free carrier gas for a minimum of 20 minutes at 40°C using an approximate head pressure of 100kPa.

Although all Thermo Scientific columns have been pre-conditioned, we recommend that they are conditioned after installation by following these steps:

- Heat the column from 50 °C at 5 °C/min to a temperature 20 °C above the highest operating temperature of the method, or the column's maximum isothermal temperature, whichever is lower and hold for 1 hour. The column's maximum isothermal temperatures are provided below.
- 2. Monitor the detector signal during conditioning until a stable baseline is reached. Due to the factory pre-conditioning of the column, this should be achieved in approximately one hour. This duration may be longer in the case of thick films and polar phases.

#### Maximum operating temperatures for TraceGOLD and TRACE GC Columns

Column	* Max Temp °C (isothermal/programmable)	Column	* Max Temp °C (isothermal/programmable)
TG-1MS	330°C / 350°C	TR-1MS	340°C/360°C
TG-XLBMS	360°C	- TR-5	$320^{\circ}C/340^{\circ}C$ for films $\leq 1.5\mu$ m
TG-5MS	330°C / 350°C	- 111-5	280°C / 300°C for films > 1.5µm
TG-SQC	330°C / 350°C	- TR-5MS	$360^{\circ}$ C / $370^{\circ}$ C for films $\leq 1.5 \mu$ m
TG-5MS AMINE	300°C / 315°C		350°C / 360°C for films > 1.5μm
TG-5SILMS	330°C / 350°C	TR-5HT	380°C / 400°C
TG-5HT	380°C / 400°C	TR-35MS	330°C / 360°C
TG-35MS	340°C / 360°C	- TR-1701	280°C / 300°C
TG-35MS AMINE	220°C	TR-50MS	360°C / 370°C
TG-17MS	300°C / 320°C	- TR-225	230°C / 250°C
TG-17SilMS	340°C/360°C	- TR-Wax	$260^{\circ}$ C / $280^{\circ}$ C for films $\leq 1.0\mu$ m
TG-1301MS	260°C / 280°C		240°C / 260°C for films > 1.0μm
TG-624	240°C	- TR-WaxMS	260°C / 280°C
TG-624SilMS	320°C	- TR-FFAP	240°C / 250°C
TG-VRX	260°C	TR-SimDist	400°C for films ≤ 1.0μm 370°C for 2.65μm films
TG-VMS	260°C		280°C / 300°C
TG-1701MS	260°C / 280°C	TR-FAME	250°C / 260°C
TG-225MS	240°C		240°C / 260°C
TG-200MS	320°C / 340°C	TR-525	340°C / 360°C
TG-POLAR	275°C	TR-527	330°C / 350°C
TG-WaxMS	260°C	TR-8095	360°C / 370°C
TG-WaxMS A	250°C	TR-8270	330°C / 350°C
TG-WaxMS B	220°C	TR-PCB 8MS	330°C / 350°C
TG-Dioxin	340°C	TR-Dioxin 5MS	330°C / 350°C
TG-OCP I / TG-OCP II	340°C	TR-Biodiesel (M)	300°C / 320°C
TG-OPP I / TG-OPP II	330°C	TR-Biodiesel (F)	280°C / 300°C
TG-ALC I / TG-ALC II	260°C	TR-Biodiesel (G)	380°C / 400°C
TG-1MT	430°C	TR-DoA5	330°C / 350°C
TG-5MT	430°C	TR-DoA35	330°C / 350°C
TG-WaxMT	260°C	TR-Pesticide	330°C / 350°C
		TR-Pesticide II	330°C / 350°C
		TR-Pesticide III	300°C / 320°C

\* Maximum temperature may vary with different column film thickness. Refer to box label for more details.

# Column conditioning for the TraceGOLD, TG-WaxMS, TRACE TR-WaxMS and TR-1MS columns

This procedure will ensure an ultra low bleed for the column's entire lifetime and is only required once. Once performed, future installation of the column need only be followed by a 30-minute hold at the maximum temperature limit.

After installing the column according to the instrument manufacturer's instructions, follow the procedure below.

Steps	TG-WaxMS/TR-WaxMS	TR-1MS
1	Equilibrate the column at 40°C with carrier gas flow for 20 minutes, purging air content.	Equilibrate the column at 40°C with carrier gas flow for 20 minutes, purging air content.
2	Raise the temperature to 100°C at 5°C/min.	Raise the temperature to 100°C at 5°C/min.
3	Hold for 30 minutes.	Hold for 30 minutes.
4	Raise to 150°C at 5°C/min.	Raise to 150°C at 5°C/min.
5	Hold for 30 minutes.	Hold for 30 minutes.
6	Raise to 200°C at 5°C.	Raise to 250°C at 5°C.
7	Hold for 40 minutes.	Hold for 40 minutes.
8	Raise to 250°C at 5°C/min.	Raise to 300°C at 5°C/min.
9	Hold for 40 minutes.	Hold for 40 minutes.
10	Raise to 280°C at 5°C/min.	Raise to 360°C at 5°C/min.
11	Hold for 30 minutes.	Hold for 30 minutes.

Although quite a long procedure, it will result in longer lifetimes and lower bleed for your column.

## Performance recovery

The performance of the column may exhibit signs of deterioration over time as a result of many different causes. Some of these, such as contamination by high boiling or strongly retained compounds, can be cleared by repeating the column-conditioning until a stable baseline is achieved.

Other contamination such as non-volatile compounds, pieces of septa or ferrule metal can result in poor peak shape due to band broadening at the injection step. This can be cured by the removal of a section from the front end of the column. The amount removed is dependent on the degree of contamination, the size of injection and the ID of the column, but generally 50 cm should be sufficient. As the efficiency of the column is proportional to the square root of its length, the removal of the front end will not lower the separation effectiveness by the same ratio as 50 cm/column length. A last resort in column regeneration is column washing. Column washing uses a pressurized vessel to force solvent through the column in a reverse direction. The selection of the solvent is dependent on the nature of the samples that have been analyzed and therefore the contamination. It is also dependent on the stationary phase. Generally, 2 mL of pentane is suitable for non-polar contamination with methanol used for more polar samples.

# GC reagents

#### Derivatization

Chemical literature contains an abundance of data on derivatization, most of which is relevant to particular compounds, classes of compounds and derivatization reagents. Two books are recognized as standards in the field of analytical derivatization. The first book, Handbook of Analytical Derivatization Reactions by Daniel R. Knapp<sup>1</sup>, provides a general collection of analytical derivatization methods for chromatography and mass spectrometry (MS) that involves formation of covalent derivatives prior to analysis. The second book, Silylation of Organic Compounds by Alan F. Pierce,<sup>2</sup> "was a significant factor in the transfer of silylation reactions from the relatively esoteric field of organosilicon chemistry to the status of perhaps the most widely practiced of derivatization methods."<sup>3</sup>

Compounds or compound mixtures are derivatized before analysis for the following reasons:

- 1. To make a compound that otherwise could not be analyzed by a particular method suitable for analysis.<sup>4</sup>
- 2. To improve the analytical efficiency of the compound.<sup>5,6</sup>
- 3. To improve the detectability of the compound.<sup>7</sup>

#### Suitability

Often compounds cannot be analyzed because they are not in a form that is suitable for the particular analytical technique. Examples include nonvolatile compounds for GC analysis,<sup>8,9,10</sup> insoluble compounds for HPLC analysis and materials that are not stable using the conditions of the technique.<sup>11</sup> The derivatization procedure modifies the chemical structure of the compounds, allowing analysis by a desired technique.<sup>12</sup>

#### Efficiency

Direct analysis can be difficult when compounds interact with each other or with the column. These interactions can lead to poor peak resolution and/or asymmetrical peaks that make proper peak integration difficult or impractical. This interference can be reduced with conversion to derivatized products.<sup>13,14</sup> Compounds that exhibit co-elution can often be separated by using the appropriate derivatization methods.

#### Detectability

As demand increases for the analysis of increasingly smaller amounts of materials, it becomes important to extend the detectability range of the materials in question. This increased sensitivity can be accomplished by improved detector design that is directed toward specific atoms or functional groups.

Another popular approach to increase detectability is the use of derivatization. Enhanced detectability can be achieved by increasing the bulk of the compound, or by introducing atoms or functional groups that strongly interact with the detector.<sup>16,17</sup> This technique is performed in gas chromatographic applications, with the addition of halogen atoms for electron capture detectors,<sup>18,19</sup> and with the formation of TMS derivatives to produce readily identifiable fragmentation patterns and mass ions.<sup>20</sup>

#### Types of derivatization

Compounds containing functional groups with active hydrogens (-COOH, -OH, -NH and -SH) are usually derivatized prior to analysis by gas chromatography. These functional groups have a tendency to form intermolecular hydrogen bonds that affect the volatility, their tendency to interact deleteriously with column packing materials and their thermal stability. Silylation, acylation and alkylation are derivatization techniques used to alter these functional groups to improve their thermal and chromatographic character.

The ideal derivatization procedure will:

- 1. Accomplish the desired modification.
- 2. Proceed quantitatively, or at least reproducibly.
- 3. Produce products that are readily distinguishable and separable from the starting materials.
- 4. Proceed rapidly with simple and straight-forward laboratory techniques that will be both selective and applicable to a number of similar compounds.
- 5. Involve reagents and reactions that present no unusual hazards.



## Thermo Scientific silylation reagents

Silyl derivatives are the most widely used derivatives for gas chromatographic applications. Usually they are formed by the replacement of the active hydrogens from acids, alcohols, thiols, amines, amides and enolizable ketones and aldehydes with the trimethylsilyl group. A variety of reagents is available for the introduction of the trimethylsilyl group. These reagents differ in their reactivity, selectivity and side reactions and the character of the reaction products from the silylation reagent itself. Considerable literature is available to assist you in the selection of the most suitable silylation reagent for your particular compounds or systems.<sup>1,2</sup>

Silylation reagents and trimethylsilyl derivatives are hydrolytically unstable and must be protected from moisture. However, the rate of hydrolysis for various reagents and derivatives is different, and sometimes it is possible to prepare derivatives in the presence of small amounts of moisture,<sup>21</sup> or to isolate and purify derivatives by extraction in an organic solvent, followed by washing with aqueous solutions.<sup>22</sup> Reagents that introduce a t-butyldimethylsilyl group instead of the trimethylsilyl group were developed for greater hydrolytic stability.<sup>23</sup> These derivatives provide improved stability against hydrolysis and provide distinctive fragmentation patterns, making them useful in GC-MS applications.<sup>24</sup>

Most trimethylsilyl and t-butyldimethylsilyl derivatives offer excellent thermal stability and are suitable for a wide range of injector and column conditions. However, as the silylation reagents will derivatize nearly all active hydrogens, it is important that they are not injected onto any column in which the stationary phase contains these functional groups. Examples of packings that are not compatible with silylating reagents are polyethylene glycols (TG-WaxMS) and free fatty acid phases (TG-WaxMS A).

#### References

- 1. Knapp D.R. (1979). Handbook of Analytical Derivatization Reactions, John Wiley & Sons: New York.
- 2. Pierce, A.E. (1968). Silylation of Organic Compounds, Pierce Chemical: Rockford, IL.
- 3. Pierce, A.E. (1968). Silylation of Organic Compounds, Pierce Chemical: Rockford, IL, p. 2.
- 4. Sweeley, C.C., et al. (1963). Gas-liquid chromatography of trimethylsilyl derivatives of sugars and related substances. J. Am. Chem. Soc. 85, 2495-2507.
- Khalifa, S. and Mumma. R.O. (1972). J. Agric. Food Chem. 20, 632.
   Sinsheimer, J.E. and Smith, R.V. (1967). Methods for the qualitative and quantitative analysis of some hydroxystilbenes. J. Pharm. Sci. 56, 1280.
- 7. Poole. C.F. (1976). Chem. Ind. (London), 479.
- 8. Brittain, G.D. and Schewe, L. (1971). In Recent Advances in Gas Chromatography, Domsky, I.I. and Perry, J.A., Eds., Marcel Decker: New York, NY.
- 9. Sakauchi, N. and Horning, E.C. (1971). Anal. Lett. 4, 41-42.
- Sullivan, J.E. and Schewe, L.R. (1977). Preparation and gas chromatography of highly volatile trifluoroacetylated carbohydrates using N-Methylbis (trifluoroacetamide). J. Chromatogr. Sci. 15, 196-197.
- 11. Hallgren, B. and Larsson, S. (1962). J. Lipid Res. 3, 31.
- Samuelsson, K. and Samuelsson, B. (1969). Gas-liquid chromatography-mass spectroscopy of cerebrosides as trimethylsilyl ether derivatives. Biochem. Biophys. Res. Commun, 37(1), 15-21.
- 13. Langer, M., et al. (1960). Chem. Ind. (London), 378.
- 14. Neeman, M., et al. (1959). Tetrahedron, 6, 36.
- Marfey, P. (1984). Determination of D-amino acids. II. Use of a bifunctional reagent, 1,5-Difluoro-2,4-Dinitrobenzene. Carlsberg Res. Commun. 49, 591-596.
- 16. Ehrsson, H., et al. (1971). Acta. Pharm. Suecica. 8, 319.
- Koshy, K.T., et al. (1975). O-(2,3,4,5,6-Pentafluorobenzyl) hydroxylamine hydrochloride as a sensitive derivatizing agent for the electron capture gas liquid chromatographic analysis of keto steroids. J. Chromatogr. Sci. 13(Feb), 97-103.
   Moltin C.T. and Functional Methods. Discrete Discrete Constraints, 2002 400
- Walle, T. and Ehrsson, H. (1970). Acta. Pharm. Suecica. 7, 389-406.
   Benington, F., et al. (1975). Identification and separation of indolealkylamines
- Benington, F., et al. (1975). Identification and separation of indolealkylamines by gas liquid chromatographic analysis of their heptafluorobutyryl derivatives. J. Chromatogr. 106, 435-439.
- Kelly, R.W. and Taylor, P.L. (1976). tert-Butyldimethylsilyl ethers as derivatives for qualitative analysis of steroids and prostaglandins by gas phase methods. Anal. Chem. 48(3), 465.
- 21. Lau, H.L. (1966). J. Gas Chromatogr. 4, 136.
- 22. Tallent, W.H. and Kleinman, R. (1968). J. Lipid Res. 9, 146.
- Mawhinney, T.P. and Madson, M.A. (1982). N-Methyl-N-(tert-butyldimethylsilyl) trifluoroacetamide and related N-tert-butyldimethylsilyl amides as protective silyl donors. J. Org. Chem. 47, 3336-3339.
- 24. Bazan, A.C. and Knapp, D.R. (1982). Improved derivative of 6-keto-prostaglandin  $F_{\rm ta}$  for gas chromatographic-mass spectrometric analysis. J. Chromatogr. 236, 201-207.

## Thermo Scientific acylation reagents

Acylation is the conversion of compounds (through the action of a carboxylic acid or a carboxylic acid derivative) that contain active hydrogens such as -OH, -SH and -NH to esters; thioesters; and amides.<sup>1</sup> In chromatographic applications, the acylation reaction is used primarily for converting the above classes of compounds into derivatives that are better suited for chromatography<sup>2</sup> or that give a greater response to the chromatographic detection system than the parent compound.<sup>3</sup>

An important example of this application is the insertion of perfluoroacyl groups into a molecule to enhance the detectability of the substance by electron capture. The presence of a carbonyl group adjacent to the halogenated carbons enhances the electron capture detector (ECD) response.

Acyl derivatives are also useful in MS applications in which they influence the fragmentation patterns of the compounds to be studied.<sup>4</sup>

## Thermo Scientific alkylation reagents

When used in derivatization for gas chromatography, alkylation represents the substitution of an active hydrogen by an aliphatic or aliphatic-aromatic<sup>1</sup> (benzyl) group. This technique is used to modify those compounds containing acidic hydrogens, such as carboxylic acids and phenols. The principal chromatographic use of this reaction is the conversion of organic acids into esters, which produce better chromatograms than the free acids.

In addition, alkylation reactions can be used to prepare ethers, thioethers and thioesters; N-alkylamines; and amides.<sup>2</sup> As the acidity of the active hydrogen decreases, the strength of the alkylating reagent must be increased. As the reagents and conditions become harsher, the selectivity and applicability of the methods become more limited.

#### References

- Donike, M. (1973). Acylation with bis (acylamides). N-Methyl-bis (trifluoroacetamide), two new reagents for trifluoroacetylation. J. Chromatogr. 78, 273-279.
- Sullivan, J.E. and Schewe, L.R. (1977). Preparation and gas chromatography of highly volatile trifluoroacetylated carbohydrates using N-Methyl-bis (trifluoroacetamide). J. Chromatogr. Sci. 15, 196-197.
- Benington, F., et al. (1975). Identification and separation of indolealkylamines by gas liquid chromatographic analysis of their heptafluorobutyryl derivatives. J. Chromatogr. 106, 435-439.
- Borga, O., et al. (1971). Quantitative determination of nortriptyline and desmethylnortriptyline in human plasma by combined gas chromatography-mass spectrometry. J. Chromatogr. 4(12), 837-849.

#### References

- Kawahara, F.K. (1968). Microdetermination of derivatives of phenols and mercaptans by means of electron capture gas chromatography. Anal. Chem. 40(6), 1009.
- 2. Kananen, G., et al. (1972). Barbiturate analysis a current assessment. J. Chrom. Sci. 10, 283-287.

# Derivatization reagents for specific functional groups

Functional group	Procedure	Reagent	Derivative	Notes
	Silylation	BSA	TMS Amides	Difficult to form due to steric hindrance
Amides		BSTFA	TMS Amides	
Amues		BSTFA+TMCS	TMS Amides	TMCS used as a catalyst
0		MSTFA	TMS Amides	Reaction byproducts more volatile
		MSTFA+TMCS	TMS Amides	
-C-NH <sub>2</sub> Primary		Tri-Sil Reagents	TMS Amides	
FTIIIdiy		MTBSTFA	TBDMCS Amides	Difficult to form; very stable
0		MTBSTFA+TBDMCS	TBDMCS Amides	TBDMCS aids derivatization
II	Acylation	MBTFA	Trifluoroacetamides	
-C-NHR		TFAA	Trifluoroacetamides	
		PFAA	Pentafluoropropionamides	Good for ECD detection
Secondary		HFBI	Heptafluorobutyamides	
	Alkylation	MethElute Reagent (TMPAH)	Methyl Amides	On-column derivatization especially for drugs
	Silylation	BSA	TMS	
	-	BSTFA	TMS	
Amines		BSTFA+TMCS	TMS	TMCS aids derivatization
		MSTFA	TMS	
H		MSTFA+TMCS	TMS	TMCS aids derivatization
-C-NH <sub>2</sub>		Tri-Sil <sup>®</sup> Reagents	TMS	
I -	Silylation	MTBSTFA	TBDMS	Difficult to form, but more stable
Н	-	MTBSTFA+TBDMCS	TBDMS	TBDMCS aids derivatization
Primary	Acylation	MBTFA	Trifluoroacetamides	Good for trace analysis with ECD
-C-NHR		TFAA	Trifluoroacetamides	Good for trace analysis with ECD
H		TFAI	Trifluoroacetamides	Good for trace analysis with ECD
–C–NHR		PFAA	Pentafluoropropionamides	
		PFPI	Pentafluoropropionamides	
Ĥ		HFAA	Heptafluorobutyamides	
Secondary		HFBI	Heptafluorobutyamides	
	Alkylation	MethElute Reagent (TMPAH)	Methyl Amides	On-column derivatization for specific drugs
	Silylation	MSTFA	TMS	
	onylation	TMSI	TMS	Can be used with some syrups
Carbohydrates		Tri-Sil Reagents	TMS	oun be used with some synaps
(CH <sub>2</sub> OH) <sub>n</sub>	Acylation	MBTFA	Trifluoroacetates	Volatile derivatives of mono-, di- and trisaccharides
	Acylation	TFAI	Trifluoroacetates	
	Silylation	BSA	TMS	Easily formed, generally not stable, analyze quickly
	ollylation	BSTFA	TMS	Lasily formed, generally not stable, analyze quickly
		BSTFA+TMCS	TMS	
		MSTFA	TMS	
		TMCS	TMS	Can be used with some salts
		TMSI	TMS	
Carboxyl		Tri-Sil Reagents	TMS	
0		MTBSTFA	TBDMS	More stable than TMS derivatives
<b>II</b> —С—ОН		MTBSTFA+TBDMCS	TBDMS	TBDMCS aids derivatization
0 011	Alkylation	PFBBr	Pentafluorobenzyl Esters	Used in EC detection and UV, MS
	7 mtyladon	BF <sub>3</sub> -Methanol	Methyl Esters	Best for large samples of fatty acids
		Methylate Reagent (DMFDMA)	Methyl Esters	Fatty acids and amino acids
		MethElute Reagent (TMPAH)	Methyl Esters	On-column derivatization
		PFAA+Pentafluoropropanol	Pentafluoropropyl Ester	Drug analysis
	Silylation	BSA	TMS	Most often used derivatives
	onylation	BSTFA	TMS	Good thermal stability
		BSTFA+TMCS	TMS	Poor hydrolytic stability
		HMDS	TMS	Weak donor usually used with TMCS
		MSTFA	TMS	Weak donor dodany doed with TWOO
		MSTFA+TMCS	TMS	
Hydroxyl-OH		TMCS	TMS	Weak donor usually used with HMDS; can be used wit
R-OH		TMSI	TMS	salts
		Tri-Sil Reagents	TMS	Can be used with syrups
Alcohols		MTBSTFA	TBDMS	More stable than TMS, good MS fragmentation
		MTBSTFA+TBDMCS	TBDMS	patterns
(U)— OH				TBDMCS aids derivatization
	Acylation	MBTFA	Trifluoroacetates	Good for trace analysis with EDC
Phenols	noyiation	TFAA	Trifluoroacetates	Good for trace analysis with EDC
		TFAI	Trifluoroacetates	Good for trace analysis with EDC
		PFAA	Pentafluoropropionates	Good for trace analysis with EDC
		HFBI	Heptafluorobutyrates	Good for trace analysis with EDC
		HFAA	Heptafluorobutyrates Pentafluorobenzyl Ethers	Good for trace analysis with EDC
	Alkylation	PFBBr		With alkoxides only

## Derivatization reagents for drugs of abuse

Drug	Form	Reagent
Amphetamines	Amphetamines	BSTFA
, inprotannioo	Amphetamines	HFAA
NH <sub>2</sub>	Amphetamines	HFAA/PFAA
$C_6H_5 - CH_2 - CH - CH_3$	Amphetamines	MSTFA with TMCS
	Amphetamines	TFAA
	Methamphetamine	TFAA
Barbiturates 0, NH 0		BSTFA
		MethElute Reagent (TMPAH)
$CH_2 = CH - CH_2$		Methylate Reagent (DMFDMA)
		PFBBr
$CH_3 - [CH_2]_2 - CH^2 $		FFDDI
CH <sub>3</sub> 0		
Ŭ		
Cocaine	Benzoylecgonine	BSTFA/Butyl lodine/TMPAH
CH <sub>3</sub>		BSTFA
Ň		MTBSTFA
СООН		PFAA/PFPOH
		FTAA/FTFUIT
Ψ <sup>0-</sup> <sup>C-C<sub>6</sub>H<sub>5</sub></sup>		
$\overbrace{H}^{H-C-C_6H_5}_{H}$		
SD COOH		BSA
$\checkmark$		BSTFA
Γ Ì		MSTFA
へ 人 .N.		TFAI
CH2		1174
$\forall \forall \forall$		
Vlarijuana	THC metabolites	BSA
		BSTFA/BSTFA+1% TMCS
СООН		BSTFA/TMCS/TMSI
$\checkmark$		MSTFA
ОН		MSTFA/MSTFA+1% TMCS
$\rightarrow$ $\rightarrow$ $\rightarrow$		MTBSTFA
CH <sub>3</sub>		PFBBr
CH <sub>2</sub> 0 C <sub>5</sub> H <sub>11</sub>		PFAA/HFIOH
CH <sub>3</sub> 0 C <sub>5</sub> H <sub>11</sub>		PFAA/PFPOH
		TFAA and BF₃/MeOH
		MethElute Reagent (TMPAH)
		TMSI
piates	Morphine	BSTFA+1% TMCS
		MBTFA
		PFAA
		TFAA
N-CH <sub>3</sub>	Morphine/Codeine	BSTFA
<b>—</b> —— н		
/ I \ JH		BSTFA+1% TMCS
		BSTFA/TFAI
$\langle ( ) \rangle \rightarrow \langle \rangle \rangle$		HFBA
		MBTFA
		PFAA
но ог он		PFAA/HFAA
		PFAA/PFPOH
		TFAA
		Trimethylsilyl
PCP	PPC/PCHP/PCP	BSTFA+1% TMCS
		HFAA
Ĺ		
C <sub>6</sub> H <sub>5</sub>		
$\checkmark$		

See references on following page.

+ Reagent names correspond to product names as listed in this catalog, except PFPOH (pentafluoropropanol).

HFIOH (heptafluoro-isopropanol) is not offered by Thermo Fisher Scientific. PFAA (PentaFluoropropionic Acid Anhydride) and HFAA (HeptaFluorobutyric Acid Anhydride) are sometimes incorrectly referred to as PFPA and HFBA (respectively), which are the appropriate abbreviations for the free acid.

### Derivatization reagents for drugs of abuse (continued)

#### References

- 1. Dutt, M.C. (1982). J. Chromatogr. 248, 115-124 2. Wu, A.H.B., et al. (1992). J. Anal. Toxicol. 16, 137-141. 3. Thurman, E.M., et al. (1992). J. Anal. Toxicol. 16, 19-27 4. Reimer, M.L., et al. (1993). Biol. Mass Spectrom. 22, 235-242. 5. Yamamoto, T., et al. (1989). J. Anal. Toxicol. 13, 117-119. 6. Wu, A.H.B., et al. (1992). Biol. Mass Spectrom. 21, 278-284. 7. Rood, H.D. and Knitter, J.A. (1991). Capillary Chromatography. W.G. Jennings, ed., pp. 115-130. 8. DePace, A., et al. (1990). J. Forensic Sci. 35(6), 1431-1435. 9. Mulé, S.J. and Casella, G.A. (1998). J. Anal. Toxicol. 12, 102-107. 10. Suzuki, S., et al. (1983). J. Chromatogr. 267, 381-387. 11. Kananen, G., et al. (1972). J. Chromatogr. Sci. 10, 283-287 12. Skinner, R., et al. (1973). Anal. Chem. 45(3), 574-576. 13. Mulé, S.J. and Casella, G.A. (1989). J. Anal. Toxicol. 13, 13-16. 14. Christophersen, A.S. and Rasmussen, K.E. (1980). J. Chromatogr. 192, 363-374. 15. Venturella, V.S., et al. (1973). J. Pharm. Sci. 62(4), 662-668.
- 16. Welle, T. (1075), J. Chromotogr **114**, 245, 250
- Walle, T. (1975). J. Chromatogr. 114, 345-350.
   Ellerbe, P., et al. (1992). J. Anal. Toxicol. 16, 158-162.
- Graffeo, A.P., et al. (1992). J. Anal. Toxicol. 10, 199-192.
   Graffeo, A.P., et al. (1976). J. Chromatogr. 126, 712-717.
- 19. Harkey, M.R., et al. (1991). *J. Anal. Toxicol.* **15**, 260-265.
- 20. Bodor, G., et al. (1990). *Clin. Chem.* **36**, 742-747.
- 21. Jane, I. and Wheals, B.B. (1973). *J. Chromatogr.* **84,** 181-186.
- 22. Nelson, C.C. and Foltz, R.L. (1992). *Anal. Chem.* **64**, 1578-1585.

- 23. Lim, H.K., et al. (1988). Anal. Chem. 60, 1420-1425. 24. Harvey, D.J. (1981). Biomed. Mass. Spec. 8(8). 25. Parry, R.C., et al. (1990). J. Anal Toxicol. 14, 39-43. 26. Clatworthy, A.J. (1990). Forensic Sci. Int. 46, 219-230 27. Baker, T.S., et al. (1984). J. Anal Toxicol. 8, 255-259. 28. Clouette, R., et al. (1993). J. Anal Toxicol. 17, 1-4. 29. Rosenfeld, J.M., et al. (1986). Anal. Chem. 58, 716-721 30. McBurney, L.J., et al. (1986). J. Anal Toxicol. 10, 56-64. 31. Karlsson, L., et al. (1983). J. Anal Toxicol. 7, 198-202. 32. Foltz, R.L. (1984). Advances in Analytical Toxicology, I. R.C. Baselt, ed. Foster City, CA: Biomedical Publications. 33. Wilkinson, G.R., et al. (1969). Biochem. Pharmacol. 18, 1435-1439. 34. Weitz, C.J., et al. (1986). Proc. Nat. Acad. Sci. 83, 9784-9788. 35. Fehn, J. and Megges, G. (1985). J. Anal. Toxicol. 9, 134-138. 36. Wasels, R., et al. (1989). J. Chromatogr. 489, 411-418. 37. Christopherson, A.S., et al. (1987). J. Chromatogr. 422, 117-124. 38. Chen, B.H., et al. (1990). J. Anal. Toxicol. 14, 12-17. 39. Bowie, L. and Kirkpatrick, P.B. (1989). J. Anal. Toxicol. 13, 326-329. 40. Nelson, C.C. and Foltz, R.L. (1992). Anal. Chem. 64, 1578-1585.
- 41. Grinstead, G.F. (1991). J. Anal. Toxicol. 15, 293-298.
- 42. Fuller, D.C. and Anderson, W.H. (1992). J. Anal. Toxicol. 16, 315-318.
- 43. Lee, H.M. and Lee, C.W. (1991). J. Anal. Toxicol. 15, 182-187.
- 44. Woodworth, J.R., et al. (1984). J. Anal. Toxicol. 8, 2-6.
- 45. Cone, E., et al. (1981). J. Chromatogr. 223, 331-339.

### Drugs of abuse derivatization applications

#### **Cocaine Metabolites**

Cardenas, S., *et al.* (1996). *Rapid Commun. Mass Spectrom.* **10**, 631-636.
Crouch, D.J., *et al.* (1995). *J. Anal. Toxicol.* **19**, 352-358.
Smimow, D., *et al.* (1995). Presented at the Society of Forensic Toxicolologists, Baltimore, MD, 72.
Okeke, C.C., *et al.* (1994). *Chromatographia* **38**, 52-56.
Cone, E.J., *et al.* (1994). *Clin. Chem.* **40**, 1299-1305.
Peterson, K.L., *et al.* (1994). Presented at the 46th Annual Meeting of the American Academy of Forensic Sciences, San Antonio, TX, 197.
Moore, J.M., *et al.* (1993). *J. Forensic. Sci.* **38**, 1305-1325.
Aderjan, R.E., *et al.* (1993). *J. Anal. Toxicol.* **17**, 51-55.
Taylor, R.W., *et al.* (1991). *Adv. Lab Autom. Rob.* **7**, 567-582.
Ortuno, J., *et al.* (1990). *J. Forensic Sci.* **34**, 46-52.
Vasiliades, J. (1989). *J. Forensic Sci.* **34**, 127.

lsenschmid, D.S., *et al.* (1988). *J. Anal. Toxicol.* **12**, 242-245. Mule, S.J., *et al.* (1988). *J. Anal. Toxicol.* **12**, 153-155.

#### **Derivatization of Cannabinoids**

Prest, H. Advantages of positive chemical ionization mass spectroscopy. Application Note. Hewlett Packard Co.
Lisi, A.M., et al. (1993). J. Chromatogr. 617, 265-270.
Wu, A.H.B., et al. (1993). J. Anal. Toxicol. 17, 215-217.
Clouette, R., et al. (1993). J. Anal. Toxicol. 17, 1-4.
Fysh, R.R. (1989). Presented at the 26th International Meeting of the International Association of Forensic Toxicologists, Glasgow, Scotland, 67.
Rosenfeld, J.M., et al. (1983). J. Anal. Chem. 61, 925-928.
Baker, T.S., et al. (1984). J. Anal. Toxicol. 8, 255-259.
Karlsson, L., et al. (1983). J. Anal. Toxicol. 7, 198-202.
Borys, H.K., et al. (1981). J. Chromatogr. 205, 303-323.

#### **Derivatization of Amphetamines**

Kuroda, N., et al. (1998). J. Chromatogr. A. 798, 325-334. Dasgupta, A., et al. (1998). Amer. J. Clin. Pathol. 109, 527-532. Cheung, S., et al. (1997). J. Chromatogr. B. 690, 77-87 Sadeghipour, F., et al. (1997). J. Chromatogr. A. 761, 71-78. Hara, K., et al. (1997). J. Anal. Toxicol. 21, 54-58. Shin, H.-S., et al. (1996). Anal. Chem. 68, 3015-3020. Meatherall, R.C. (1994). Presented at the 1994 TIAFT-SOFT Program, Tampa, FL, 66. Thompson, W.C., et al. (1994). Clin. Chem. 40, 1703-1706. Sievert, H.J.P. (1994). Chirality 6, 295-301. Melgar, R., et al. (1993). J. Anal. Toxicol. 17, 399-402. Jones. J.B., et al. (1993). J. Anal. Toxicol. 17, 447. Gjerde, H., et al. (1993). J. Anal. Toxicol. 17, 65-68 Cody, J.T., et al. (1992). J. Chromatogr. 580, 77-95. Hughes, R.O., et al. (1991). J. Anal. Toxicol. 15, 256-259. Gan, B.K., et al. (1991). J. Forensic Sci. 36, 1331-1341. Lillsunde, P., et al. (1991). Forensic Sci. Int. 49, 205-213. Rasmussen, S., et al. (1989). J. Anal. Toxicol. 13, 263-267. Czarny. R.J., et al. (1989). J. Anal. Toxicol. 13, 257-262. Hornbeck, C.L., et al. (1989). J. Anal. Toxicol. 13, 144-149.

#### Derivatization of Opiates

Brendler, J.P., et al. (1998). Presented at the AAFS, San Francisco, CA. Balikova, M., et al. (1998). Forensic Sci. Int. 94, 201-209. Emara, S. (1998). Biomed. Chromatogr. 12, 15-20 Hyotylainen, T., et al. (1997). J. Chromatogr. A. 771, 360-365. Guillot, J.G., et al. (1997). J. Anal. Toxicol. 21, 127-133. Dietzen, D.J., et al. (1995). J. Anal. Toxicol. 19, 299-303. Hendrickson, T.L., et al. (1994). J. Chromatogr. B. 653, 147-154. Nakahara, Y., et al. (1992). Arch. Toxicol. 66, 669-674. Chari, G., et al. (1991). J. Chromatogr. 571, 263-270. Lee, H.-M., et al. (1991). J. Anal. Toxicol. 15, 182-187 Chen, B.H., et al. (1990). J. Anal. Toxicol. 14, 12-17. McLean, C.F., et al. (1990). J. Pharm. Pharmacol. 42, 669-671. Wasels, R., et al. (1989). J. Chromatogr. 489, 411-418. Battah, A.-K., et al. (1989). Presented at the 26th Annual International Meeting of the International Association of Forensic Toxicologists, Glasglow, Scotland, 16. Derks, H.J.G.M., et al. (1986). J. Chromatogr. 370, 173-178. Moore, J.M., et al. (1984). Anal. Chem. 56, 642-646.

# Troubleshooting reagents

Derivatization problem	Possible cause	Recommended solution
Low Yield	Carrier, air, detector (FID) hydrogen or make-up gas flow set incorrectly	Measure flows using a Thermo Scientific GFM Pro Gas Flow Meter and set accordingly using instrument manufacturer's recommendations
	Reagent deteriorated	Store reagent properly to prevent oxygen/water contamination, temperature damage (refer to product specification sheet)
	Rate of reaction too slow	Re-evaluate reagent concentration, time, temperature and consider heating the reaction mix (consider the thermal stability of the analytes and reagents)
	Water in reaction mix	Remove water by adding sodium sulfate to sample. Store reagent properly to prevent oxygen/water contamination
	Improper handling technique: (e.g. Low boiling components could be lost during sample concentration); sample too dilute; wrong solvent	Re-evaluate technique, if possible eliminate steps in which analyte could be adsorbed or otherwise lost (unnecessary transfers etc.)
	Wrong reagent	Re-evaluate reagent selection and select more appropriate reagent
	Impurities in solvent, starting material, catalysts, or extract interfering with derivatization (e.g. Plasticizers from vial, inorganics used in sample synthesis, preservatives or antioxidants in solvents)	Use only highest purity material at all steps in the sample preparation process
	Reagent: sample ratio too low	Use more reagent for same amount of sample
	Sample adsorbed to glassware	Deactivate glassware, inlet sleeve and column by silanizing
No sample separation after adding reagent and heating	Septum in reaction vial not sealed	Prepare a new sample and derivatize. Be sure that the vial is sealed
Detector response low	Sample components absorbed by inlet liner or column	Inject standard on column known to be performing well. If results are good, remove inlet liner and check cleanliness. Use new, deactivated liner or replace glass wool and packing. Rinse bonded phase column or remove a few cm from inlet end of non-bonded column. If performance is not restored, replace column
	Low yield of derivative – reaction did not go to completion	Add more reagent, increase temperature or heating time or add catalyst. Water may be present; add sodium sulfate to sample
	Detector (FID) dirty	Clean FID as per instrument manual
Extra peak(s)	Derivative reacting with solvent	Use a solvent that does not have an active hydrogen, alcohol or enolizable ketone group (e.g. Hexane, toluene etc.)
	Impurities from sample solvent, reagents, sample vial, other labware	Inject solvent and reagents blanks, solvent rinse from unused vial etc. Isolate sources of impurities
	Reagents interacting with column	Verify that reagent is compatible with analytical column
	Derivative undergoing hydrolysis	Remove water by adding sodium sulfate to sample. Store reagent properly to prevent oxygen/water contamination
Missing peaks or solvent	Wrong reagent	Re-evalaute reagent selection
peak only	Reagent deteriorated	Store reagent properly to prevent oxygen/water contamination, temperature damage (refer to product specification sheet)
	Rate of reaction too slow	Re-evaluate reagent concentration, time, temperature and consider heating the reaction mix (consider the thermal stability of the analytes and reagents)
	Impurities in solvent, starting material, catalysts, or extract interfering with derivatization (e.g. Plasticizers from vial, inorganics used in sample synthesis, preservatives or antioxidants in solvents)	Use only highest purity material at all steps in the sample preparation process
	Sample adsorbed to glassware	Deactivate glassware, inlet sleeve and column by silanizing
	Reagent: sample ratio too low	Use more reagent for same amount of sample
	Water in reaction mix	Remove water by adding sodium sulfate to sample. Store reagent properly to prevent oxygen/water contamination

# thermo scientific

#### Expect reproducible results with sample prep, columns and vials









Don't see what you need? We would be happy to discuss your specific requirements. Please contact your local sales representative for custom orders.

# For more information visit thermofisher.com/gccolumns

For Research Use Only. Not for use in diagnostic procedures. © 2020 Thermo Fisher Scientific Inc. All rights reserved. All trademarks are the property of Thermo Fisher Scientific and its subsidiaries unless otherwise specified. All other trademarks are the property of their respective manufacturers. This information is presented as an example of the capabilities of Thermo Fisher Scientific products. It is not intended to encourage use of these products in any manners that might infringe the intellectual property rights of others. Specifications, terms and pricing are subject to change. Not all products are available in all locations. Please consult your local sales representatives for details. BR21470-EN 0620S

